

Manufacturers of Quality, Service, a Friendly Experience ...and of course, TABLES!



WOODSIDE WOODWORKS LLC

5 DAY QUICK SHIP!

Choose from any of the tables listed below, ordered in the wood specie and size listed we can have the table ready for finishing in 5 Days! An easy way to sell off the floor and quickly refill the empty spot!

Audrey Trestle
Rustic Hickory
Size: 42" x 72" | 2 Leaves



Sap Cherry & Brown Maple Size: 42" x 66" | 2 Leaves



guick

choices!

Gallery Leg Brown Maple

Size: 42" x 66" | 2 Leaves



Grand Island Trestle

Brown Maple Size: 42" x 72" | 2 Leaves



Houston Leg

Rustic Rough-Sawn Wormy Maple Size: 42" x 66" | 2 Leaves



Houston Trestle

Rustic Rough-Sawn Wormy Maple Size: 42" x 72" | 2 Leaves



Houston Bench

Rustic Rough-Sawn Wormy Maple Size: 14" x 72" | 2 Leaves



Mueller Trestle

Size: 42" x 72" | 2 Leaves



Sadie Trestle

Brown Maple Size: 36" x 54" | 2 Leaves



West Newton Pedestal

Brown Maple Size: 48"r | 2 Leaves



Best Sellers (best to least order)

Grand Island Trestle



West Newton **L** Pedestal



3. Houston Trestle



Harper Trestle



Sadie 5. Trestle



Burbank **b.** Leg



Houston / Leg



Gallery 8. Leg



9. Audrey Trestle



10. Brooklyn Trestle



Contents

Alamo Leg10, 94
Alamo Trestle12, 94
Alamo Bench12, 95
Alpine Pedestal95
Arcadia Leg14, 96
Audrey Trestle16, 96
Audrey Bench97
Bailey Trestle18, 97
Bailey Bench18, 97
Beaverton Leg98
Bedford Hills Leg20, 99
Brooklyn Trestle22, 99
Brooklyn Bench22, 100
Burbank Leg24, 100
Cambria Trestle101
Camp Hill Trestle26, 101
Catalina Leg28, 102
Chalet Leg 102
Chelsea Leg103
Denver Pedestal103
Elkhorn Trestle104
Elkhorn Pedestal30, 104
Ellen Leg32, 105
Ellington Leg34, 105
Ellington Bench106
Ellis Pedestal106
Emma Trestle36, 107
Frisco Trestle38, 107
Gallery Leg40, 108
Grand Island Trestle42, 108
Grand Island Bench109
Granite Single Pedestal44, 109
Granite Double Pedestal110
Greenwood Trestle46, 110
Hannah Trestle48, 111

Harper Bench11
Harper Trestle50, 112
Houston Leg 52, 112
Houston Trestle54, 113
Houston Bench54, 113
Houston Cabinet Table56, 114
Kimberly Trestle58, 114
Laredo Trestle60, 115
Laredo Bench60, 115
Liam Pedestal62, 116
Linwood Leg64, 116
Magnolia Trestle66, 117
Manhattan Leg117
Millbrook Leg68, 118
Mission Leg118
Monterey Leg70, 119
Mueller Trestle119
Parson Leg72, 120
Sadie Trestle120
Sadie Bench12
Saguaro Leg12
Sedona Pedestal122
Sunset Hills Trestle74, 122
Uvalde Pedestal76, 123
Venhaus Leg78, 123
Venice Trestle80, 124
Venice Bench124
Ventura Leg82, 125
Vestavia Hills Pedestal84, 125
West Newton Pedestal86, 126
West Newton Trestle126
Wilmington Leg88, 127
Wilmington Bench127
Wingate Leg90, 128
Winona Leg92, 128



Audrey Bench



Liam Pedestal



Magnolia Trestle



Parson Leg



Sunset Hills Trestle



Venhaus Leg



Vestavia Hills Pedestal



Wilmington Leg



Wilmington Bench



Winona Leg

The following items are discontinued: (please remove from your website!)



Barnloft Trestle











Trestle Tables



WOODSIDE WOODWORKS LLC

Leg & Cabinet Tables



Pedestal Tables



Benches




Table Shapes



NOTE: Not all shapes are available with all tables. Please refer to the table chart shown with each table individually to determine availability.

Edge Types & Magnet Skirts





LEG

Suggested chair: Alamo from FN Chairs Shown In: FC 42000 Almond / 10 Sheen / Rough Sawn Wormy Maple / 42x66






SEE PAGES 94-95 FOR DETAILS

TRESTLE

Suggested chair: Alamo from FN Chairs Shown In: (Top) FC 42000 Almond / 10 Sheen (Base) Mineral Rough Sawn Wormy Maple / 42x72










SEE PAGE 96 FOR DETAILS

TRESTLE

Suggested chair: Sophia from FN Chairs Shown In: Walnut / Natural / 1 Leaf









Bedford Hills

SEE PAGE 99 FOR DETAILS

LEG

Suggested chair: Marque from FN Chairs Shown in: FC 15743 Briar /









B-u-r-b-a-n-k

LEG

Suggested chair: Barlow from FN Chairs Shown In: Sandstone / Brown Maple / 42 x 66







C-a-m-p H-i-I-I

TRESTLE

Suggested chair: Chelsea from FN Chairs Shown in: Almond / 10 Sheen / Brown Maple / 42x72









SEE PAGE 104 FOR DETAILS

PEDESTAL


Suggested chair: Columbus from Artisan Shown In: 48r / Carbon 10 sheen Rough-Sawn Wormy Maple














E·m·m·a

TRESTLE

Suggested chair: Minden from FN Chairs Shown In: QSWO / Shadow FC 24427 / 42x54 / 1 Leaf









SEE PAGE 108 FOR DETAILS

Suggested chair: Chandler from FN Chairs Shown in: Bel Air / 10 Sheen / Brown Maple / 42x66





G-r-a-n-d I-s-l-a-n-d

SEE PAGE 108 FOR DETAILS

TRESTLE

Suggested chair: Sherwood from FN Chairs Shown in: FC 50241 Charwood / Brown Maple / 42x72





Granite

SINGLE PEDESTAL

Suggested chair: Chelsea from FN Chairs Shown in: Manchester / Hard Maple / 42x48





G-r-e-e-n-w-o-d

SEE PAGE 110 FOR DETAILS

TRESTLE

Suggested chair: Savannah from FN Chairs Shown In: Brown Maple / FC 24427 Shadow / 42x72





H-a-n-n-a-h

TRESTLE

Suggested chair: Kimberly from FN Chairs Shown in: Sap Cherry / FC 24427 Shadow / 42x72





TRESTLE

Suggested chair: Ellen

from FN Chairs Shown in: Mineral / Oak / 42x72





H.O.U.S.t.O.N LEG

Suggested chair: Houston from FN Chairs Shown in: FC42000 Almond / Rough-Sawn Wormy Maple / 42x66





H.o.u.s.t.o.n

TRESTLE & BENCH

Suggested chair: Houston from FN Chairs Shown in: FC 50240 Carbon / 10 Sheen Rough Sawn Wormy Maple / 42x72





H.o.u.s.t.o.n

CABINE 7

Suggested chair: Houston from FN Chairs Shown in: FC42000 Almond / 10 sheen / Rough Sawn Wormy Maple / 48x60 / 2 Leaves





K.im.b.e.r.l.y Suggested chair: Sherwood from FN Chairs Shown In: (Top) D22N10202 Sand (Base) FC50241 Charwood I Brown Maple I 36x54 TRESTLE







SEE PAGE 116 FOR DETAILS

Suggested chair: Salina Shown In: FC Shadow / Sap Cherry / 48r / 2 Leaves





LEG

Suggested chair: Barrington from FN Chairs Shown In: Natural / 10 Sheen / Hard Maple / 36x84





SEE PAGE 117 FOR DETAILS

TRESTLE

Suggested chair: Quincy/Benton Shown In: FC 42000 Almond / S. Top Hickory / 42x72









M.o.n.t.e.r.e.y

LEG

Suggested chair: Sophia from FN Chairs Shown In: Sap Cherry / FC 42633 Manchester / 42x66











SEE PAGE 122 FOR DETAILS

TRESTLE

Suggested chair: Savannah Shown In: Almond / Sap Cherry / 42x72 / 2 Leaves





PEDESTAL

Suggested chair: Winnfield from FN Chairs Shown In: Sap Cherry / FC 24427 Shadow / 48"r





V-e-n-h-a-u-s

Suggested chair: Tara Shown In: Granola / QSWO/ 36x66 / 2 Leaves





Suggested chair: Alana & Lahoma from FN Chairs

TRESTLE Shown in: Earthtone / Rustic Cherry / 42x72 **SEE PAGE 124 FOR DETAILS**





V.e.n.t.u.r.a

SEE PAGE 125 FOR DETAILS

Suggested chair: Tara from FN Chairs Shown In: Brown Maple / FC 48024 American Antique / 36x72 / Solid Top





V-e-s-t-a-v-i-a H-i-l-s

SEE PAGE 125 FOR DETAILS

PEDESTAL

Suggested chair: Evergreen/Alana from FN Chairs Shown In: Rustic walnut / Natural / 10 Sheen / 42x84





SEE PAGE 126 FOR DETAILS

West Newton

PEDESTAL

Suggested chair: Marque from FN Chairs Shown in: FC 15743 Briar /





W-i-l-m-i-n-g-t-o-n

SEE PAGE 127 FOR DETAILS

LEG

Suggested chair: Tampa from FN Chairs Shown in: FC Almond /





SEE PAGE 128 FOR DETAILS

Suggested chair: Wingate from FN Chairs Shown In: Brown Maple / FC 107 Harvest / 42x66





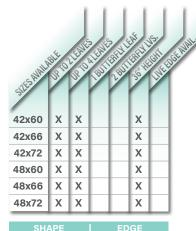
W.i.n.o.n.a leg





A.I.a.m.o | LEG





Rectangle

- 1" rough sawn rectangle top with mission edge Standard 30" high
- Solid top grain is side-to-side
- Non-geared wood slide
- 3" skirt 26" from floor to skirt
- 3" square legs
- 3 or more leaves will have 5th leg
- Leaves 12" wide

- 42" and 48" wide self stores 4 leaves (2 with skirts, 2 without skirts)
- Self store standard

Suggested chair: Alamo from FN Chairs Shown In: FC 42000 Almond / 10 Sheen /

Rough Sawn Wormy Maple / 42x66

A.I.a.m.o | TRESTLE



42x60 Х X Χ 42x66 Χ Χ Χ 42x72 Χ Х Χ Χ Χ Χ 48x60 Χ Χ Χ 48x66 48x72 Χ Χ Χ

Rectangle

- 1" rough sawn rectangle top with mission edge
- Solid top grain is side-to-side
- Wooden geared equalizer slides
- 2 1/2" skirt 26 1/2" from floor to bottom of skirt
- 42" wide self stores 2 leaves with skirt and 2 without skirts
- 48" wide self stores 4 leaves without skirts
- Standard 30" high
- 60" long cannot self store with skirts
- Leaves 12" wide

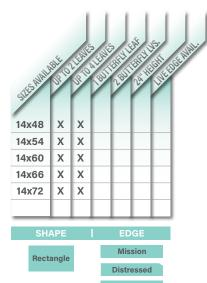
Suggested chair: Alamo from FN Chairs Shown In: (Top) FC 42000 Almond / 10 Sheen

(Base) Mineral

Rough Sawn Wormy Maple /

42x72





- 1" top with mission edge
- Expandable benches have center leg
- 2 or more leaves have storage case
- Bench height 18"

Bench width 14"

Shown In: (Top) FC 42000 Almond / 10 Sheen (Base) Mineral

Rough Sawn Wormy Maple / 14x54

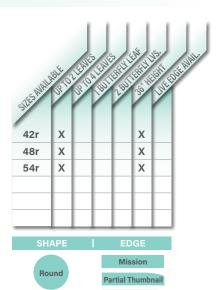
Alpine pedestal



- 1" round top w/partial thumbnail edge
- Skirt height 26 1/2"
- Wooden geared equalizer slides
- Leaves 12" wide
- Levelers in basee

- Standard 30" high
- Widest point of center column in base is 8"
- Footprint diameter is 34 1/4"

Shown In: (Base) Onyx / (Top) Carbon Brown Maple / 42"r / 2 Leaves



Roundover

Waterfall



36x54 X X X 36x60 Χ 36x66 Х Χ 36x72 Х Χ Χ 42x54 Χ Χ 42x60 Χ 42x66 Χ Χ Χ Х Х Χ 42x72

Rectangle

- 1" rectangle top with 2" under bevel edge
- Solid top grain is side-to-side
- Non-geared wood slide
- Skirt height 26 1/2"
- Skirt 2 1/2" wide

- Standard 30" high
- 36" wide and 42" wide self-store (1 with skirt and 1 without skirt)
- 3 or more leaves will have a center leg Suggested chair: Marque from FN Chairs Shown in: Briar / Brown Maple / 36x60





Rustic Hickory Size: 42" x 72" | 2 Leaves





- 1" rectangle top with mission edge
- 60", 66", & 72" solid top grain is side-to-side
- 84" & 96" solid top grain is lengthwise
- Wooden geared equalizer slides
- 2 1/2" skirt-26 1/2" from floor to bottom of skirt
- 36" wide self stores 1 leaf with skirt and 1 without skirt
- Standard 30" high
- 42" wide self stores 2 leaves with skirts and 2 without skirt
- 60" long cannot self store any leaves with skirts
- Leaves 12" wide

Suggested chair: Sophia from FN Chairs Shown In: Rustic Walnut / Natural

SIESHAL	ABILE OF TO	LEAVE UP TO	A LEAST	A RIVI	BANK SOLIT	Si dii idi dii idi
36x48	х				х	x
36x54	Х	Х			Х	Х
36x60	Х	Х			Х	Х
36x66	Х	Х			Х	Х
36x72	Х	Х			Х	Х
36x84	Х	Х			Х	Х
36x96	Х	Х			Х	Х
42x48	Х				Х	Х
42x54	Х	Х			Х	Х
42x60	Х	Х	Х		Х	Х
42x66	Х	Х	Х	Х	Х	Х
42x72	Х	Х	Х	Х	Х	Х
42x84	Х	Х	Х	Х	Х	Х
42x96	Х	Х	Х	Х	Х	Х

OTIAL L	LDGL
Rectangle	Missio
	Partial Thur
Boat	Roundo
	Waterf
Bow End	Bevel
Bow/	Bottom Cha
Round	Live



14x48 14x54 Χ Χ Χ Χ 14x60 14x66 Х Х Χ 14x72 Χ 14x84 Χ Χ Χ Χ 14x96

Rectangle

- 1" top with mission edge
- Non-geared wood slide
- Bench height 18"
- 12" wide leaves
- 1 or more leaves will have center leg assembly
- Not available in 24" high

Shown in: Granola / Rustic Hickory / 14x48 / 2 Leaves

B.a.I. e.y | TRESTLE



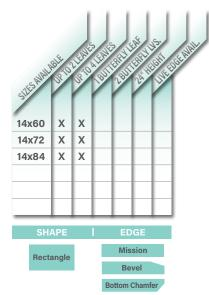
42x66 Χ Χ Х 42x72 Χ 42x84 Χ Χ 48x66 Χ Χ 48x72 Χ Χ Χ Χ 48x84

Rectangle Bow End

- 1" rectangular shaped top with eased edge
- 66" & 72" solid top grain is side-to-side
- 84" solid top grain is lengthwise
- Skirt height 26"
- Skirt 3" wide
- Wooden geared equalizer slides
- Standard 30" high
- NOT available in 60" length
- 42" wide self-stores 4 leaves (2 with skirts and 2 without skirts)
- 48" wide self-stores 4 leaves (all without skirts) Shown in: Earthtone / 10 Sheen / Brown Maple / 42x72

B.a.I. BENCH





- 1" top with eased edge
- 1 or more leaves will have center leg assembly
- 2 or more leaves will have storage case
- Bench height 18"

Shown in: Earthtone / 10 Sheen / Brown Maple / 14x72





- 36x48 X X X X X X 36x54 36x60 X 36x66 Χ Χ 36x72 Χ Χ 42x48 Χ 42x54 Χ Χ Χ Χ Χ 42x60 Χ Χ Х Х 42x66 X Χ Χ 42x72 Χ Χ Χ 48x48 Χ Χ Χ 48x54 Χ Χ Χ 48x60 48x66 Χ Χ Χ Χ Χ 48x72

Rectangle Bow End

- 1" rectangle top with mission edge
- Solid top grain is side-to-side
- Leaves 12" wide
- 2 1/2" skirt 26 1/2" from floor to bottom of skirt
- Non geared wood slides
- 30" high
- Tables with 3 or more leaves will have a 5th leg
- 42"-48" wide will self store leaves with skirts Shown In: FC50240 Carbon I Oak I 42x72



- 1" rectangle top with eased edge
- Solid top grain is side-to-side
- Legs slightly tapered
- 3 or more leaves will have a center leg
- 36" wide can self store 1 with skirt and 1 without skirt
- Standard 30" high
- Non geared wood slide
- 42" wide can self store 2 with skirt and 2 without skirt
- Skirt height 26 1/2"

Suggested chair: Marque from FN Chairs Shown in: FC 15743 Briar / Hard Maple / 42x66

B.r.o.o.k.l.y.n | TRESTLE



- 1" bow end top w/partial thumbnail edge
- Solid top grain is side-to-side
- Wooden geared equalizer slides
- Skirt Height 26 1/2"
- Levelers in base
- 42" wide stores 2 leaves with skirts and 2 without skirts
- Standard 30" high
- 48" wide stores 4 leaves without skirts
- 60" will only self store without skirts
- Leaves 12" wide

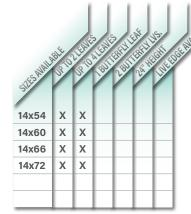
Shown In: Sandstone / Brown Maple / 42 x 72

SILSAMI	. E. /	THE STATE OF	A LANG		HAT I		
ayall	118.10	18.10	301	331	Edit!		
SILE							ı
,							Н
42x60	X	X	X		X	Х	н
42x66	Х	Х	Х	Х	Х	Х	Н
42x72	Х	Х	Х	Х	Х	Х	Н
48x60	Х	Х	Х		Х	Х	
48x66	Х	Х	Х	Х	Х	Х	
48x72	Х	Х	Х	Х	Х	Х	

	-	-
SHAPE		EDGE
Rectangle		Mission
		Partial Thumbnail
Boat		Roundover
		Waterfall
Bow End		Bevel
		Live
		Eased







Rectangle

- 1" top with partial thumbnail edge
- 1 or more leaves will have center leg
- 2 or more leaves will have storage case
- Bench height 18"

Shown In: Sandstone / Brown Maple / 14 x 72



36x54 X X X 36x60 36x66 36x72 Χ Χ X Χ Χ 42x54 X X X X 42x60 42x66 Х Х Х 42x72

Rectangle **Bow End**

Burbank

Inverted

- 1" burbank top with bottom chamfer edge
- Solid top grain is side-to-side
- Skirt height at ends 25 1/2"
- Skirt height at center 26 1/2"
- Standard self store where possible
- 36"w will not self store
- Non geared wood slide

- Standard 30" high
- 42"w self stores 2 leaves (1 with skirt, 1 without)
- Leaves 12" wide
- Leg widest point is 3", narrowest point is 2" Shown In: FC 107 Harvest / 10 sheen /

Sap Cherry / 42 x 66



- 42x60 Χ Х Χ Х Χ Χ 42x66 42x72 Χ Χ Х Χ Χ Χ Х Х 48x60 Х Х Х 48x66 Χ Х Х Х Χ 48x72 Χ Χ Х Χ Х
 - Rectangle

 Rectangle

 Boat

 Bow End

 Rectangle

 Mission

 Partial Thumbnail

 Roundover

 Waterfall

 Bevel

 Live

- 1" boat shaped top with waterfall edge
- Solid top grain is side-to-side
- Levelers in base
- Wooden geared equalizer slides
- 42" wide stores 4 leaves (2 with skirts and 2 without skirts)
- Standard 30" high
- 48" wide stores 4 leaves without skirts
- 60" will self store 4 leaves without skirts
- Skirt height 26 1/2"

Suggested chair: Cambria from Artisan Chairs Shown in: (Top) Golden Walnut (Base) Onyx / 42x72

C-a-m-p H-i-l-l TRESTLE



- 1" bow / round top with partial thumbnail edge
- Solid top grain is side-to-side
- Wooden geared equalizer slides
- Skirt height 26 1/2"
- Leaves 12" wide
- 42" wide self-stores 4 leaves (2 with skirts and 2 without skirts)
- Standard 30" high
- 48" wide self-stores 4 leaves (all without skirts)
- 60" long self-stores 4 leaves (all without skirts)

Suggested chair: Chelsea from FN Chairs

Shown in: Almond / 10 Sheen / Brown Maple / 42x72

		1	1	1	1	1
SILSAMIL	BLE	LEME	LENIE	Hill	EMF EMFETT	
SILSHILL	A. J.	N. I.	1801	280	36	Illi
42x60	x	x	x		x	X
42x66	Х	X	X	Х	X	X
42x72	Х	Х	Х	Х	Х	Х
48x60	Х	Х	Х		Х	Х
48x66	Х	Х	Х	Х	Х	Х
48x72	Х	Х	Х	Х	Х	Х

SHAPE	ı	EDGE
Rectangle		Mission
		Partial Thumbnail
Boat		Roundover
		Waterfall
Bow End		Bevel
Bow / Round		Live





				ال	· in	C.
SIESHIII	6. 4					
	31.	1,0				Gir
SAVAIL	38	38	Bu	530	36	III
Siles						
36x54	Х	Х			Х	
36x60	Х	Х			Х	П
36x66	Х	Х			Х	
36x72	Х	Х			Х	П
36x84	Х	Х			Х	
42x54	Х	Х			Х	
42x60	Х	Х			Х	
42x66	Х	Х			Х	
42x72	Х	Х			Х	
42x84	Х	Х			Х	

Rectangle

- 1" rectangle top with mission edge
- 54", 60", 66", & 72" solid top grain is side-to-side
- 84" solid top grain is lengthwise
- Non-geared wood slide
- 3" skirt-26" from floor to bottom of skirt
- 54" table has 46" between the legs 60" has 52" - 66" has 58" - 72" has 64" - 84" has 70"
- 36" wide self stores 1 leaf with skirt and 1 without skirt

- Standard 30" high
- 42" wide self stores 2 leaves with skirts and 2 without skirt
- Tables with 3 or more leaves will have a center leg
- Leaves 12" wide

Suggested chair: Massey from FN Chairs Shown in: PSWO / Shadow FC 24427 / 42x66

C.h.a.l.e.t | LEG



42r Χ Χ Χ 48r Χ Χ 54r

Round

- 1" round top with partial thumbnail edge
- Leaves 12" wide
- Unable to self-store
- Non-geared wood slide

- Standard 30" high
- Skirt height 26 1/2"

Shown in: Almond / 10 Sheen / Brown Maple / 42r



36x48 Χ Χ Χ 36x54 42x48 Χ Χ 42x54 Х Х Rectangle

Bow End

- 1" bow end top with partial thumbnail edge
- Solid top grain is side-to-side
- Non-geared wood slide
- 36" wide self stores (1 with skirt and 1 without)
- 42" wide self stores 2 with skirts
- Standard 30" high
- Skirt height 26 1/2"
- 42x48 is unable to self store

Suggested chair: Eco from FN Chairs Shown In: 36x54 (Top) Almond / Brown Maple (Base) Onyx / Brown Maple

D. C. N. V. C. r | PEDESTAL



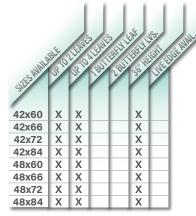
48r Χ Χ Χ 54r Χ Χ 60r Rectangle Round

- 1 3/4" round rough sawn top with distressed edge
- 30" high
- 2 1/2" skirt 25 3/4" from floor to skirt
- Leaves 12" wide (unable to self store)
- Wooden geared equalizer slides
- Standard 30" high
- Levelers in base
- Available in rustic, Rough-Sawn, wormy maple only Suggested chair: Denver from FN Chairs Shown in: Tavern / Rough-Sawn Wormy Maple / 54r

WOODSIDE WOODWORKS LLC

E-I-K-h-O-Y-N TRESTLE





SHAP

EDGE

Rectangle

Mission

Distressed

- 1 3/4" Rectangle Top with a Distressed Edge
- 60", 66", & 72" solid top grain is side-to-side
- 84" solid top grain is lengthwise
- 2 1/2" Skirt-25 3/4" from floor to bottom of skirt
- Leaves 12" wide
- 42" wide will self store 2 leaves with skirts
- 48" wide and 60" long can only self store 2 leaves without skirts
- Wooden geared equalizer slides
- 30" High
- 60" long table has 30 1/4" between trestle bases 66" & 72" have 54 1/4"
- Levelers in base
- Available in rustic rough-sawn wormy maple only Suggested chair: Columbus from Artisan Chair Shown In: FC50240 Carbon I Rough Sawn Wormy Maple I 42x84

E-I-K-h-O-Y-N PEDESTAL



48r X X
54r X X
60r X X

SHAPE EDGE

Mission

Distressed

Round

- 1 3/4" round top w/distressed edge
- 30" high
- 2 1/2" skirt-25 3/4" from floor to skirt
- Leaves 12" wide (unable to self-store)
- Wooden geared equalizer slides
- Levelers in base

- Standard 30" high
- Available in rustic Rough-Sawn wormy maple only

Suggested chair: Columbus from Artisan Shown In: 48r / Carbon 10 sheen Rough-Sawn Wormy Maple





- 36x54 Χ X X 36x60 Χ Χ 36x66 Х Χ 36x72 Χ Χ Х Χ 42x54 X X Χ 42x60 42x66 Χ Х Х Х 42x72
 - Rectangle

 Bow End

 B

- 1" bow-end top with bottom waterfall edge
- Solid top grain is side-to-side
- 2" radius corners
- Skirt height 26 1/4"
- 2 3/4" wide skirt
- Standard self store where possible
- 42" self stores 4 leaves (2 with skirts and 2 without skirts)

- Standard 30" high
- Non-geared wood slide
- 36" wide will self store 2 leaves (1 with skirt and 1 without skirt)

Suggested chair: Ellen from FN Chairs Shown in: Dark Knight / Maple / 42x66

E-I-I-I-D-t-O-N LEG



36&42x48 Χ 36&42x54 Χ Х Χ 36&42x60 Х 36&42x66 Χ Х 36&42x72 Χ Х 36&42x84 Χ Х Χ 36&42x96 Х Rectangle

- 11/4" Thick Rectangle Shape Top with Simulated Live Edge
- Grain runs lengthwise
- 2 1/2" skirt 26 1/4" from floor to bottom of skirt
- ONLY AVAILABLE AS SOLID TOP
- 30" High

Suggested chair: Barrington from FN Chairs Shown In: Natural I 10 Sheen / Rustic PSWO I 36x54





Χ

Χ

Χ

Χ

Х

Х

Х



- 11/4" top with Simulated Live edge
- ONLY AVAILABLE AS A SOLID TOP
- 18" high
- Bench width is 14"

Shown In: Rustic PSWO / Granola / 10 sheen / 14x84

E-I-I-I-S | PEDESTAL



42r Χ 48r Χ Χ Round

- 1" round top with partial thumbnail edge
- Wooden geared equalizer slides
- Base 28" wide
- Levelers in base
- Skirt height 26 1/2"

Standard 30" high

Note: Quartersawn white oak table

has white oak base

Shown in: (Top) Michaels Cherry

(Base) Onyx with Rub Through / 48r





36x48 Χ Χ Χ 36x54 36x60 Χ Χ 42x48 Х Х 42x54 Χ Χ 42x60 Χ Χ

Rectangle

Rectangle

Bow End

Roundover

Waterfall

Bevel

Bottom Chamfer

Inverted

- 1" rectangle top with mission edge
- Solid top grain is side-to-side
- Wooden Geared Equalizer Slides
- 2 1/2" skirt-26 1/2" from floor to bottom of skirt
- 36" wide self stores 1 leaf with skirt and 1 without skirt
- Standard 30" high
- 42" wide self stores 2 leaves with skirts
- 42x48 is unable to self store any leaves
- Leaves 12" wide

Suggested chair: Minden from FN Chairs Shown in: Oak / Shadow FC 24427 / 36x54

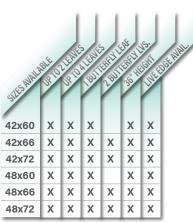
F.r.I.S.C.O TRESTLE



- 1" Bow End Top with Bevel EdgeSolid top grain is side-to-side
- 2 1/2" skirt 26 1/2" from floor to bottom of skirt
- Leaves 12" wide
- 42" wide stores 2 leaves with skirts and 2 without skirts
- 48" wide stores 4 leaves without skirts
- 60" long will only self store without skirts

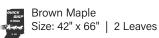
- Wooden geared equalizer slides
- 30" High
- 60" long table has 30 1/2" between trestle ends - 66" & 72" has 42 1/2"
- Levelers in base

Suggested chair: Hillcrest from FN Chairs Shown In: D22N08963 Sandstone I Rustic Hickory I 42x72



8X/2	^	^				
SH	EDGE					
Recta	Rectangle			Mis	sion	
ncon	ingic		Pa	rtial T	humb	nail
Во	at			Roun	dove	r
				Wat	erfall	
Bow	Bow End			Be	vel	
				Li	ve	

G-a-I-I-E-Y-V LEG





					ent .	,S.	
SILSAMIL	BLE	HAIN			Hill	ight the	SE
JES AMAI	18,	A.	180	230	36		
SIL							
42x60	Х	Х			Х		
42x66	Х	Х			Х		
42x72	Х	Х			Х	П	
48x60	Х	Х			Х	П	
48x66	Х	Х			Х	П	
48x72	Х	Х			Х	П	

SHAPE	EDGE
Rectangle	Mission
octanigio	Partial Thumbnail
Boat	Roundover
	Waterfall
Bow End	Bevel

- 1" boat shape top with partial thumbnail edge
- Solid top grain is side-to-side
- Tables with 3 or more leaves get a 5th leg
- Non-geared wood slides
- 42" & 48" wide will self store 2 leaves with skirts and 2 leaves without skirts
- Standard 30" high
- 2-way curved shaker legs
- Skirt height 26 1/2"

Suggested chair: Chandler from FN Chairs

Shown in: Bel Air / 10 Sheen / Brown Maple / 42x66

G-r-a-n-d I-S-l-a-n-d TRESTLE



Brown Maple Size: 42" x 72" | 2 Leaves



- 1" boat shaped top with partial thumbnail edge
- Solid top grain is side-to-side
- Wooden geared equalizer slides
- 42" wide stores 2 leaves with skirt and 2 without skirt
- 48" wide stores 4 leaves without skirt
- Standard 30" high
- 60" long will only self store leaves without skirts
- Skirt height 26 1/2"

Suggested chair: Sherwood from FN Chairs

Shown in: (Top) Michaels Cherry with Burnished

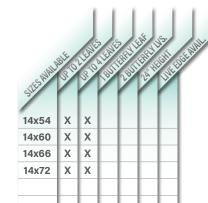
Edges / QSWO

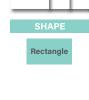
(Base) Black with Michaels Rub Thru /

Brown Maple / 42x72

		1	-	-	-	
SILSAMAL	. E. /	TIME.	S THE		idi idil	is. ight
SAMAL	18.10	UP TO	BUI	A RIVI	Hill Boll	
Silis						
42x60	Х	Х	Х		Х	Х
42x66	Х	Х	Х	Х	Х	Х
42x72	Х	Х	Х	Х	Х	Х
48x60	Х	Х	Х		Х	Х
48x66	Х	Х	Х	Х	Х	Х
48x72	Х	Х	Х	Х	Х	Х

SHAPE	EDGE
Rectangle	Mission
otta.igio	Partial Thumbnail
Boat	Roundover
	Waterfall
Bow End	Bevel
Bow /	Live
Round	





Mission

Partial Thumbnail

Roundover

Waterfall

- 1" top with partial thumbnail edge
- Expandable benches have center legs
- 2 or more leaves have storage case
- Shown as solid top available as expandable
- Bench height 18"
- Bench width 14"

Shown in: (Top) Michaels Cherry with Burnished Edges / QSWO (Base) Black with Michaels Rub Thru / Brown Maple / 14x72

Granite Single pedestal



- 1" bow / round top with partial thumbnail edge
- Solid top grain is side-to-side
- Wooden geared equalizer slides
- Leaves 12" wide
- Skirt height 26 1/2"
- Levelers in base
- 48" x 48" and 42" x 48" will not self store
- Standard 30" high
- 48" x 54" will self store 1 leaf with skirt and 1 leaf without skirt
- 42" x 54", 42" x 60", and 48" x 60" self store2 leaves with skirt

Suggested chair: Chelsea from FN Chairs Shown in: Manchester / Hard Maple / 42x48

		N. C.			chi	15.	lan
Silfshill	BIE TO	ARMI IP TO		ANT ANT	ight)	ight.	de fillil
42x48	Х		٢		Х		
42x54	Х				Х		
42x60	Х				Х		
48x48	Х				Х		
48x54	Х				Х		
48x60	Х				Х		

TONO	, ,,	_	
S	HAPE	- 1	EDGE
Re	Rectangle		Mission
			Partial Thumbnail
			Roundover
			Waterfall
	Boat		Bevel
	Bow / Round		

G.r.a.n.i.t.e | DOUBLE PEDESTAL



		25			,Ar	15.
SILSAMAL	BLE					GHI HIG
TES HILL	OR.	A.	180	780	36	
21.					П	
42x60	Х	Х			Х	
42x66	Х	Х			Х	П
42x72	Х	Х			Х	
48x60	Х	Х			Х	
48x66	Х	Х			Х	П
48x72	Х	Х			Х	П

SHAPE	EDGE
Rectangle	Mission
	Partial Thumbnail
Boat	Roundover
	Waterfall
Bow End	Bevel
Bow / Round	

- 1" bow/round top with partial thumbnail edge
- Solid top grain is side-to-side
- Wooden geared equalizer slides
- Leaves 12" wide
- 48" & 60" long self store up to 4 leaves w/o skirts
- Standard 30" high

- 42" wide self stores 2 leaves w/skirts and 2 leaves without skirts
- Skirt height 26 1/2"

Suggested chair: Kimberly and Chelsea from FN Chairs

Shown in: Manchester / Hard Maple / 42x72

G-r-e-e-n-W-O-O-d TRESTLE





- 42x60 Χ Х Χ Χ 42x66 Χ Х Х Х Х Х 42x72 Χ Χ Х Х Х Χ 48x60 Χ Х Χ Х 48x66 Χ Χ Х Х Х Χ 48x72 Χ Χ Х Χ Χ
 - Rectangle

 Boat

 Bow End

 EDGE

 Mission

 Roundover

 Bevel

 Live

 Eased

- 1" rectangle top with mission edge
- Solid top grain is side-to-side
- Wooden geared equalizer slides
- 42" wide stores 2 leaves with skirt and 2 without skirt
- Standard 30" high
- 60" long will only self store leaves w/o skirts
- 48" wide stores 4 leaves without skirt
- Skirt height 26 1/2"

Suggested chair: Williamsburg from FN Chairs Shown in: Carbon / Oak / 42x72





- 42x60 Χ Χ Χ Х Х Х 42x66 Χ 42x72 Χ Χ Х Χ Χ Х Х Х 48x60 Χ Χ Х Χ 48x66 Χ Χ 48x72 Χ Χ Х Χ Х
 - Rectangle

 Mission
 Partial Thumbnail

 Boat

 Roundover

 Waterfall

 Bow End

 Bevel

 Bottom Chamfer

- 1" bow end top with waterfall edge
- Solid top grain is side-to-side
- Wooden geared equalizer slides
- Skirt height 26 1/2"
- Leaves 12" wide

- Standard 30" high
- 42"w stores 2 leaves with skirt, 2 without skirt
- 48"w stores 4 leaves without skirt
- 60" long will only self store leaves without skirts Suggested chair: Alana from FN Chairs Shown in: Charwood / Brown Maple / 42x72

H-a-r-p-e-r Bench



12½x54
12½x60
12½x72

SHAPE | EDGE

Rectangle | Mission

Partial Thumbnail

Roundover

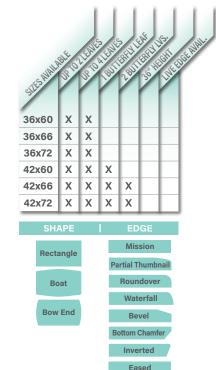
Waterfall

- 1" top with bevel edge
- Levelers in base
- Solid top only
- Bench width 12 1/2"
- Bench height 18" Shown in: (Top) Golden Walnut (Base) Onyx / 12½x72



- 1" rectangle top with beveled edge
- Solid top grain is side-to-side
- Wooden geared equalizer slides
- 42" wide stores 2 leaves with skirt and 2 without skirt
- 36" wide stores 1 leaf with skirt & 1 leaf without skirt
- 60" long will only self store leaves without skirts
- Standard 30" high
- Levelers in base
- Shown with butterfly leaf option (removable leaves standard)
- Skirt height 26 1/2"

Note: Base will not come apart to ship. Suggested chair: Lahoma or Hawthorn from FN Chairs Shown in: Dark Knight / Hard Maple / 42x72





NEW SIZES!



Rustic Rough-Sawn Wormy Maple Size: 42" x 66" | 2 Leaves



- 13/4" Rough-Sawn rectangle top, distressed edge
- 60", 66" & 72" solid top grain is side-to-side
- 84" solid top grain is lengthwise
- 30" high
- 3" skirt 25 1/4" from floor to bottom of skirt (NOTE: Houston arm chair will not fit under skirt)
- 4" square leg w/distressed edges

Standard 30" high
Non-geared wood slid
1 or more leaves require

- de
- 1 or more leaves requires 5th leg
- Leaves 12" wide
- Will self-store 2 leaves only with or without skirts
- Available in rustic Rough-Sawn wormy maple only Suggested chair: Houston from FN Chairs

Shown in: FC42000 Almond / Rough-Sawn Wormy Maple / 42x60 / Solid Top

					chi vi	15.	
SIESHAIL	ight of the	I FIN	ALENIE	A SUL		GHI	of AMA
C AVAIL	13.10	33.10	311	2311	36		<i>y</i>
SILES							
36x48	Х	Х			Х		
36x54	Х	Х			Х		
36x60	Х	Х			Х		
36x66	Х	Х			Х		
36x72	Х	X			Х		
36x84	Х	X			Х		
42x48	X	X			Х		
42x54	Х	X			Х		
42x60	Х	X			Х		
42x66	Х	X			Х		
42x72	X	X			Х		
42x84	Х	X			Х		
48x48	X	X			Х		
48x54	Х	X			Х		
48x60	Х	X			Х		
48x66	Х	X			Х		
48x72	Х	X			Х		
48x84	X	X			Х		
SH	APE		H	ED	GE		

Rectangle

Distressed

TRESTLE

GREAT performer



Rustic Rough-Sawn Wormy Maple Size: 42" x 72" | 2 Leaves



42x60 X X 42x66 Χ Χ Χ Χ Χ 42x72 Χ Х Х Х 42x84 Χ Χ Χ 48x60 Χ Χ Х 48x66 X 48x72 Χ Χ Х Х 48x84

SHAP

EDG

Rectangle

Mission Distressed

- ■13/4" rough sawn rectangle top with distressed edge
- 60", 66" & 72" solid top grain is side-to-side
- 84" solid top grain is lengthwise
- 2 1/2" skirt 25 3/4" from floor to bottom of skirt
- Leaves 12" wide
- 42" wide will self store only 2 leaves w/skirts
- Standard 30" high
- 48" wide x 60" long can only self store 2 leaves without skirts
- Wooden geared equalizer slides
- Available in rustic Rough-Sawn wormy maple only

Suggested chair: Houston from FN Chairs

Shown in: FC42000 Almond / Rough-Sawn Wormy Maple / 42x72

H.O.U.S.t.O.N BENCH



Rustic Rough-Sawn Wormy Maple Size: 14" x 72" | 2 Leaves



14x48 Χ Χ Χ Χ Х Χ 14x54 14x60 Χ Χ Χ Х Χ 14x66 Χ Χ Χ 14x72 Χ 14x84 Χ Χ Χ

SHAPE

EDGE

Rectangle

Mission

- 1 3/4" rough sawn top with distressed edge
- Expandable benches will have center leg
- 2 or more leaves will have leaf storage case
- Available in rustic Rough-Sawn wormy maple only

■ Bench height 18" or 24" Shown in: FC42000 Almond /

Rough-Sawn Wormy Maple / 14x72



			7		LAY	15.	
SILSAMAL	BLE						GER
TES AVAIL	as,	R.	180	530	36	Till.	r
SIL							
42x48	X				X		
42x60	Х	Х		П	Х		
42x72	Х	Х			Х		
48x48	Х				Х		
48x60	Х	Х			Х		
48x72	Х	Х			Х		

Rectangle

- ■13/4" Rough-Sawn rectangle top w/distressed edge
- Solid top grain is side-to-side
- Leaves 12" wide
- Wooden geared equalizer slides
- 36" high
- 2 1/2" skirt width skirt height 31 3/4"
- 42" and 48" wide x 60" or longer will self store 2 leaves with skirt
- 42" and 48" wide x 48" will not self store any leaves
- Available in rustic Rough-Sawn wormy maple only

Suggested chair: Houston from FN Chairs

Shown in: FC42000 Almond, 10 sheen /

Rough-Sawn Wormy Maple / 48x60

Kimberly Trestle



- 1" Bow End Top with Partial Thumbnail Edge
- Solid top grain is side-to-side
- 2 1/2" skirt 26 1/2" from floor to bottom of skirt
- Leaves 12" wide
- 36" wide self stores 2 leaves (1 with skirts, 1 without)
- 42" wide self stores 2 leaves (w/skirts)

- 42" x 48" will not store any leaves
- Wooden geared equalizer slides
- 30" High
- 48" and 54" table has 24" between trestle ends
- Levelers in base

Suggested chair: Sherwood from FN Chairs

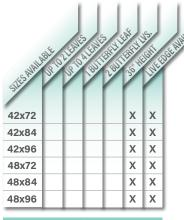
Shown In: (Top) D22N10202 Sand (Base) FC50241 Charwood I

Brown Maple I 36x54

Bevel

WOODSIDE WOODWORKS LLC





SHAPE Rectangle

Mi

Missio Live

Distressed

- 1 3/4" solid Rough-Sawn rectangle top with distressed edge
- Grain runs lengthwise
- 30" high; 36" high available

Black powder coated metal base Suggested chair: Houston, Denver, Alana from FN Chairs

Shown in: FC42000 Almond, 10 sheen / Rough-Sawn Wormy Maple / 42x84

L-a-r-e-d-O BENCH



- 1 3/4" Rough-Sawn top with distressed edge solid top OR 1 1/2" live edge top
- 18" high 24" high available



42r X
48r X
54r X
60r

Rectangle

Partial Thumbi

Round

Bottom Chamfe

Inverted

- 1" round top with bevel edge
- 30" high
- 2 1/2" skirt 26 1/2" from floor to bottom of skirt
- 12" wide leaves

- Wooden geared equalizer slides
- Base 26" wide

Suggested chair: Salina from FN Chairs Shown In: Harvest / Brown Maple / 48r 2 leaves

L.I.N.W.O.O.D



36&42x48 36&42x54 36&42x60 36&42x72 36&42x72 36&42x84 X

> SHAPE Rectangle

Mission

Bottom Chamfer
Live

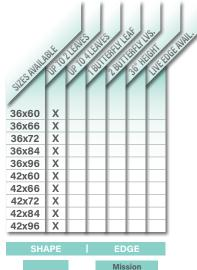
Inverted

- 1" Rectangle Shape Top with Bottom Chamfer Edge
- Grain runs lengthwise
- 2 1/2" skirt 26 1/2" from floor to bottom of skirt
- ONLY AVAILABLE AS SOLID TOP
- 30" High
- 84" long table has 57 1/2" between legs at 20" off of floor 72" long has 45 1/2" 60" long has 33 1/2" 54" has 27 1/2"

Suggested chair: Barrington from FN Chairs Shown In: Natural I 10 sheen / Rustic Walnut I 36x84







Rectangle



- 1 1/4" rectangle top with mission edge
- 30" high
- 2 1/2" skirt 26 1/2" from floor to bottom of skirt
- Lengthwise grain in top
- 18" wide leaves

- Standard 30" high
- 60" long table has 31" between trestle ends -66" has 37", 72" has 43", 84" has 49", 96" has 61"
- Wooden geared equalizer slides

Suggested chair: Quincy and Benton from FN Chairs Shown In: Almond / Rustic Hickory / 42x72 2 leaves

Shown with both leaves installed

M-a-n-h-a-t-t-a-n LEG



36x54 X X 36x60 36x66 Χ Χ X X Χ 36x72 X 42x54 Χ Χ X X 42x60 X 42x66 Х Χ Χ 42x72

Rectangle

- 1" rectangle top with Mission edge
- Solid top grain is side-to-side
- 36" wide self stores 1 leaf with skirt and 1 without skirt
- 42" wide self stores 2 leaves with skirt and 2 without skirt
- 3rd leaf requires a center leg
- Non-geared wood slide

- Standard 30" high
- 26 1/8" from floor to bottom of 3" skirt
- Standard self store where possible Shown in: Charwood / Brown Maple /

42x66

M.i.I.D.Y.O.K LEG





36x60 36x66 Χ Χ Χ Χ 36x72 Χ Х Х Χ 36x84 Χ Χ Χ 36x96 Χ 42x66 Χ 42x72 Χ Χ Χ Χ Χ Χ 42x84 Х Х Х 42x96

Rectangle

Bow / Round

Oval

Bevel
Bottom Chamfer

Inverted

- 1" Oval top with Mission edge
- 60", 66" & 72" Solid Top Grain is side-to-side
- 84" & 96" Solid Top Grain is Lengthwise
- Non-geared wood slide
- 3" skirt-26" from floor to bottom of skirt
- 36" and 42" wide self stores 2 leaves (1 with skirt, 1 w/o skirt)
- 60", 66" & 72" long cannot self store any leaves
- Leaves 12" wide
- Tables with 3 or more leaves will have a center leg

- Standard 30" high
- 36"x60" has 24 1/2" between legs 36"x66" has 30 1/2" 36"x72" has 36 1/2" 36"x84" has 48 1/2" 36"x96" has 60 1/2" 42"x66" has 24" 42"x72" has 30" 42"x84" has 42" 42"x96" has 54"
- 66" and 72" will only accommodate one chair between the legs per side

Suggested chair: Barlow & Bristow from FN Chairs Shown In: Sap Cherry / FC 48024 American Antique

Missision Leg



36x48 X 36x54 Χ Χ Χ Χ 36x60 Χ Χ Χ Χ Χ 36x66 Х Х 36x72 Χ Χ 42x48 Χ Χ Χ 42x54 X Χ Χ 42x60 Χ 42x66 Χ Х Χ Χ Χ 42x72 Χ 48x48 Х Х Χ 48x54 X Χ X Χ Χ 48x60 Χ Χ Х Χ 48x66 Χ Х 48x72

Rectangle

Mission Roundover

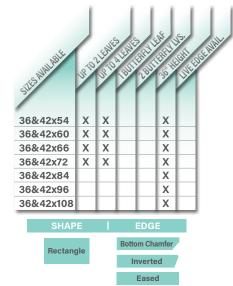
- 1" rectangle top with mission edge
- Solid top grain is side-to-side
- Tables with 3 or more leaves have 5th leg
- Non geared wood slides
- Skirt height 26 1/2"

- Standard 30" high
- 42" and 48" wide self stores 4 leaves2 with skirt and 2 without skirts

Shown in: Charwood / Oak / 42x66







- 1" rectangle top with bottom chamfer edge
- 54", 60", 66", and 72" solid top grain is side-to-side
- 84", 96" & 108" solid top grain is lengthwise
- 36" & 42" wide self stores 1 leaf with skirt and 1 without skirt
- 3rd leaf requires a center leg

- Standard 30" high
- Non-geared wood slide
- 26 5/8" from floor to bottom of 2 1/2" skirt
- Standard self store where possible

Shown in: FC 42000 Almond 10 sheen / Hard Maple / 36x66

M.U.e.I.e.r | TRESTLE



Size: 42" x 72" | 2 Leaves



Χ Х Х Х Χ 42x72 Χ Χ 48x60 Χ Χ 48x66 Χ Х Х Χ Χ Χ Χ Χ Х Χ 48x72 Rectangle Boat **Bow End**

Х Χ Χ

Χ Х

Χ Χ

Χ

Χ

42x60

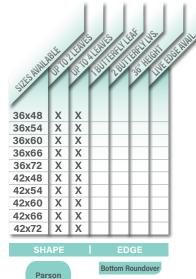
42x66

- 1" rectangle top w/Mission edge
- Solid top grain is side-to-side
- Wooden geared equalizer slides
- 2 1/2" skirt 26 1/2" from floor to bottom of skirt
- Leaves 12" wide

- Standard 30" high
- 42" wide self stores up to 4 leaves (2 with skirt, 2 without)
- 48" wide self stores 4 leaves (without skirts)
- 60" long cannot self store leaves (with skirts) Suggested QShip chair: Lodge from FN Chairs Shown In: Charwood / QSWO / 42x72

P-a-r-S-O-n LEG





Bottom Roundove

- 1" parson shaped top with bottom roundover edge
- 30" high
- Non-geared wood slide
- 3" skirt 26" from floor to bottom of skirt
- Solid top grain direction is side-to-side
- 12' widelLeaves

- 54" table has 39" between the legs, 60" has 45", 66" has 51", 72" has 57"
- Table with 3 or more leaves will have center leg Suggested chair: Quincy and Selina from FN Chairs Shown In: Medium Walnut / Brown Maple / 36x60 2 leaves

S-a-d-i-e | TRESTLE



Brown Maple Size: 36" x 54" | 2 Leaves



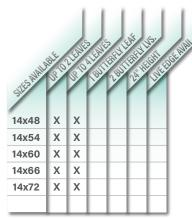
36x48 Χ Χ Χ 36x54 42x48 Χ Χ 42x54 Χ Χ Χ Х Χ 36&42x60 36&42x66 Χ Х Χ Х Χ 36&42x72 Χ

Rectangle

Bow End

- 1" bow end top w/partial thumbnail edge
- Solid top grain is side-to-side
- Levelers in base
- Wooden geared equalizer slides
- 36" wide self stores 2 leaves (1 with skirt, 1 without)
- Standard 30" high
- 42" wide self stores 2 leaves with skirts and 2 leaves without skirts
- 42" x 48" will not self store any leaves
- 2 1/2" skirt 26 1/2" from floor Suggested chair: Lodge from FN Chairs Shown In: 36x54 / Earthtone / Brown Maple





SHAPE Rectangle

Mission

rtial Thumbna

Bevel Eased

- 1" top with partial thumbnail edge
- 1 or more leaves will have center leg
- 2 or more leaves will have storage case
- Bench height 18"

■ Bench width is 14"

Shown in: Brown Maple / American Antique FC 48024 / 14x54

S-a-g-u-a-r-o | LEG



42x60 Χ X Χ 42x66 Χ Χ Χ 42x72 Χ Χ Χ Х Χ Χ 48x60 Χ Χ Χ 48x66 48x72 Χ Χ Χ

SHAPE

EDGE

Rectangle

Mission Roundover

Eased

- 11/4" rectangle top with 3" clipped corner and mission edge
- Solid top grain is side-to-side
- 42" and 48" wide self store only 2 leaves with skirt or 2 leaves without skirt
- Non-geared wood slide

- Standard 30" high
- 25" skirt height in center
- 3 or more leaves require a 5th leg
- 1" square walnut inlays at top of legs Suggested chair: Bennet from FN Chairs Shown in: Earthtone / Rustic Cherry / 42x72



48r X
54r X
60r X

SHAPE | EDGE

Mission

Partial Thumbnail

Roundover

Waterfall

Bevel

- 1" round top with beveled edge
- Wooden geared equalizer slides
- Does not self store
- Levelers in base

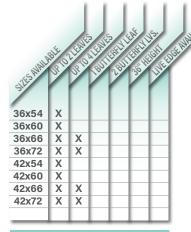
- Standard 30" high
- Skirt height 26 1/2"

Shown in: Rustic Hickory / Granola / 10 Sheen / 54" round









Rectangle

Miss Bev

Bow End

Bottom Chamfer Inverted

- 1" burbank top with bottom chamfer edge
- 30" High
- 3" Skirt 26" from floor to bottom of skirt
- 12" wide leaves
- 54" & 60" has 30" between trestle ends 66" & 72" has 42"
- Standard 30" high
- Wooden geared equalizer slide
- Available with 1 butterfly leaf

Suggested chair: Savannah from FN Chairs Shown In: Almond / Sap Cherry / 42x72 2 leaves





42r X X 48r X X 54r X X

Round

Round

Partial Thumbnail

Roundover

Waterfall

Bevel

Inverted

- 1" round top with bevel edge
- Wooden geared equalizer slides
- Does not self store leaves
- Levelers in base
- 2 1/2" skirt-26 1/2" from floor to bottom of skirt
- Standard 30" high
- Leaves 12" wide

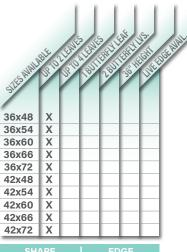
Suggested chair: Willow and Winnfield from FN Chairs Shown in: Sap Cherry/Smoke D22N10069 / 48" Round





- 1" bow end top with bottom chamfer edge
- 30" high
- Non-geared wood slide
- 3" skirt 26" from floor to bottom of skirt
- Solid top grain direction is side-to-side
- 12' wide leaves





SHAPE		EDGE	
Rectangle		Mission Bottom Chamfe	
Bow End		Inverted	
		Roundover	
Bow / Round		Bevel	
		Eased	

- 54" table has 38" between the legs, 60" has 44", 66" has 50", 72" has 56"
- Table with 3 or more leaves will have center leg Suggested chair: Tara from FN Chairs

Shown In: Shadow / QSWO / 36x60 2 leaves



SILSHILL						5.
ILL		77.				Gilling
CIESMI	21.	n.	100	5.	30	
2,						
42x60	Х	Х	Х		Х	
42x66	Х	Х	Х		Х	
42x72	Х	Х	Х		Х	П
48x60	Х	Х	Х		Х	П
48x66	Х	Х	Х		Х	П
48x72	Х	Х	Х		Х	П

Rectangle

Rectangle

Mission

Bottom Chamfer

Inverted

Bevel

Eased

- 1" rectangle top with inverted edge
- Solid top grain is side-to-side
- Wooden geared equalizer slides
- Leaves 12" wide
- 42" & 48" can self store up to 4 leaves without skirts
- Unable to self store with regular skirts
- Standard 30" high
- Must order "Magnet Skirts" if skirts are desired
- Skirt height 26 1/2"

Suggested chair: Alana, Lahoma, Delphi from FN Chairs

Shown in: Earthtone / Rustic Cherry / 42x72



14x54 X X
14x60 X X
14x72 X X

SHAPE | EDGE

Rectangle | Bottom Chamfer

- 1" top with inverted edge
- Expandable benches will have center leg set-up
- Bench height 18"

■ 2 or more leaves will have storage case Shown in: Earthtone, 10 sheen / Rustic Cherry / 14x66







36x48 X X X X X X X X 36x54 36x60 36x72 36x84 36x96 42x60 42x66 42x72 42x84 42x96

- 1" Ventura top with inverted edge
- Grain runs Lengthwise
- 2 1/2" skirt-26 1/2" from floor to bottom of skirt
- ONLY AVAILABLE AS A SOLID TOP
- 30" High

■ 48" long table has 21" between the legs - 54"

has 27" - 60" has 33" - 66" has 39" - 72" has 45" -

84" has 57" - 96" has 69"

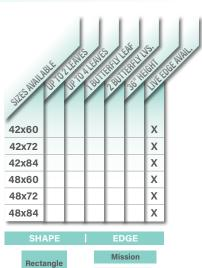
Suggested chair: Tara from FN Chairs

Shown in: Sap Cherry / Shadow FC 24427 /

36x72 Solid Top

V-e-s-t-a-v-i-a H-i-l-s | PEDESTAL



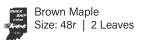


- 11/2" rectangle top with live edge
- 30" high
- Not available in pub height (36")

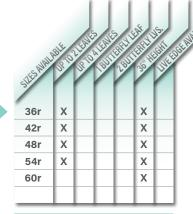
Suggested chair: Evergreen-Alana from FN Chairs Shown in: Rustic Walnut / Natural / 42x84



Weest Newston pedestal







Round

Round

Bevel

Bottom Chamfer

Inverted

Eased

Roundover

- 1" round top with bevel edge
- Wooden geared equalizer slides
- Does not self store
- Levelers in base
- Skirt height 26 1/2"

Standard 30" high

Suggested chair: Tampa from FN Chairs Shown in: Medium Walnut / Brown Maple / 48r 2 leaves

Westle



42x60 Χ Х Х 42x66 Χ Χ Х 42x72 Χ Χ 48x60 48x66 Χ Χ Χ Χ 48x72 Rectangle Boat

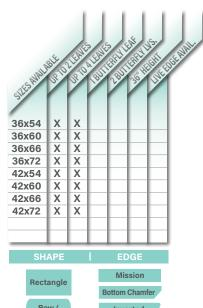
Eased

- 1" boat shaped top with beveled edge
- Solid top grain is side-to-side
- Levelers in base
- Base will not disassemble to ship
- Wooden geared equalizer slides
- 42" wide stores 4 leaves (2 leaves with skirts and 2 without skirts)
- 48" wide stores 4 leaves without skirts
- Standard 30" high
- 42" x 60" stores 1 leaf with skirts and 1 leaf without skirts
- Skirt height 26 1/2"

Suggested chair: Lahoma, Marque or Hawthorn from FN Chairs Shown in: (Top) Driftwood / Brown Maple (Base) Briar / Brown Maple / 42x72







- Bow / Round
- Inverted
 Roundover
 Bevel
- Eased

- 1" bow round top with inverted edge
- 30" high
- Non geared wood slide
- 2 1/2" skirt 26 1/2" from floor to bottom of skirt
- Solid top grain direction is side-to-side
- 12" wide leaves
- 54" table has 34" between the legs, 60" has 40", 66" has 46", 72" has 52"
- 3 or more leaves will have center leg Suggested chair: Glenwood from FN Chairs Shown In: Granola / Rustic Walnut / 36x72 2 leaves

W-1-1-m-1-n-g-t-o-n | BENCH



- 14x48 X 14x54 X X 14x60 X X 14x72 X X
 - Rectangle

 Bow /
 Round
- Mission

 Bottom Chamfer

 Inverted

 Roundover

 Bevel

 Eased

- 1" bow round top with inverted edge
- 18" high
- Non geared wood slide
- 12" wide leaves

- Extenda benches will have center leg
- Not available in 24" high

Shown In: Granola / Rustic Walnut / 14x48 2 leaves

Wingate LEG

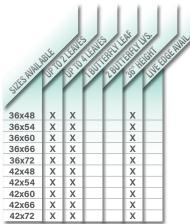




- 1" Bow End with Bottom Waterfall Edge
- 2" radius corners
- Solid Top Grain is side-to-side
- 2 1/2" skirt-26 1/2" from floor to bottom of skirt
- 36" wide self stores 1 leaf with skirt and 1 without skirt
- 42" wide self stores 2 leaves with skirt and 2 without skirt
- Tables with 3 or more leaves will have a center leg

- Non geared wood slide
- 30" High
- 48" long table has 35" between the legs -54" has 41" - 60" has 47" - 66" has 53" -72" has 59"

Suggested chair: Wingate from FN Shown in: Sap Cherry/Manchester FC 42633 / 10 Sheen / 42x66



SHAPE	l EDGE
Rectangle	Mission
nectaligle	Partial Thumbnail
Bow End	Roundover
	Bttm. Waterfall
Bow / Round	Bevel
	Bottom Chamfer
	Inverted
	Fased







42r X
48r X
54r X
60r X

SHAPE

EDGE
Mission
Bottom Chamfer

- 1" round top with inverted edge
- 30" high
- Non geared wood slide
- 2 1/2" skirt 26 1/2" from floor to bottom of skirt, 42" round has 21.5" between legs, 48" round has 26.5"
- 12" wide leaves

Suggested chair: Tara from FN Chairs

Shown In: Medium Walnut / Brown Maple / 42r 2 leaves

More Than a Simple Craft.

Here at Woodside Woodworks, we aim to create furniture with a unique purpose. We want each piece to function as more than just a table.

This furniture brings life to a room.

Character is embedded into every woodgrain, beveled edge, and tapered leg. These collections embody what we believe:

"The allure of hardwood furniture will always stand the test of time."

