# **BEDROOMS**

by



**VOLUME V** 

For our full product line and story, visit our website **furniturebycriswellcom**.



Enhance your space with Criswell furniture! Our thoughtfully crafted furniture includes full-extension drawers for easy access while prioritizing safety.

Featuring a rear-mount interlock system, our dressers, chests, and armoires allow only one drawer to open at a time, ensuring Sturdy Act compliance without compromising style or performance.

# TABLE OF

# **CONTENTS**

INIT	TD.	OL	MIL	CT	ION	5
I IN	ΙK	UL	w	L II	IUN	

- FROM TREE TO TREMENDOUS 7
  - **WOOD SPECIES** 9
  - **WOOD HARDNESS** 10
  - **FURNITURE OPTIONS** 12
- QUICK SHIP AVAILABLE -BLOOMFIELD COLLECTION 14
  - BEST SELLER BROOKLYN COLLECTION 18
  - QUICK SHIP AVAILABLE CHARLAND COLLECTION 26
    - QUICK SHIP AVAILABLE CHLOE COLLECTION 30
      - **CRESCENT COLLECTION** 36
      - BEST SELLER DENALI COLLECTION 42
        - **DUCHESS COLLECTION** 46
- QUICK SHIP AVAILABLE EASY TYMES COLLECTION 52
  - BEST SELLER EMPIRE MISSION COLLECTION 56
    - FARMHOUSE COLLECTION 62
- BEST SELLER FARMHOUSE HERITAGE COLLECTION 68
  - **GLENDALE COLLECTION** 74
  - QUICK SHIP AVAILABLE KENSINGTON COLLECTION 78
    - **KINGSTON COLLECTION** 82
    - **MERIDIAN COLLECTION** 88
      - **SHAKER COLLECTION** 94
    - TIMBERMILL COLLECTION 100
      - **DRAWER UNITS** 108
    - **BOOKCASES ANAD OCCASSIONALS** 110
      - **BEDS FOR EVERY TASTE** 112
      - **HARDWARE COLLECTION** 136
        - FINISHING TOUCHES 138
      - **EXCELLENCE IN EACH DETAIL** 140



# WELCOME TO

# **CRISWELL FURNITURE**

In these catalog pages, you'll be introduced to beautiful, handcrafted, hardwood furniture from Amish Country, Ohio.

Our bedroom collections offer something for everyone—varied styles, elegant design, and plentiful storage. From time-honored Shaker and Mission options to Traditional choices, from charming Country looks to updated versions of bedroom Classics, Criswell has the perfect set to complement your home.

Elegance. Edge. Charm. Sophistication.

We cover the bases and bring you bedrooms you'll be proud to own and truly delighted to enjoy, every day and night.

Every piece of furniture we create starts with the finest solid hardwood, ensuring lasting beauty and durability. You'll be thrilled to pass these heirloom quality treasures down through the generations.



# FROM TREE

TO

# **TREMENDOUS**

It begins with a tree. Tall. Proud. With strength and character gained through the years. The rich beauty of hardwood is evident in every piece of furniture we handcraft. Whether it's a chest of drawers, nightstand, headboard, or cabinet, solid hardwood promises a final result

that is naturally beautiful— and simply breathtaking.



# FROM TREE TO TREMENDOUS:

Behind the Scenes with Criswell Furniture









Hardwood forests are a renewable resource. There are more hardwood trees in Ohio and Pennsylvania today than there were in the early 19th century!



# **WOOD SPECIES**

# Cherry, Select

The color is fairly uniform with little or no sapwood and well matched. A few small pitch marks and or pin knots may be allowed and some sapwood and or mineral streaks may be found in machined areas.

## **Character Cherry**

A variety of color and grain variations including sapwood and a moderate amount of pitch marks and or pin knots are allowed to yield an attractive door with lively character. Virtually any finish works well with this depending on taste.

#### Hickory

Hickory has a coarse grain pattern and contrasting colors. Special attention is given to matching to achieve a beautiful blend of white, cream, and brown. Beautiful in natural finish or light stains.

### **Rustic Hickory**

Hickory with most everything nature has to offer, including partially open knots, mineral streaks, etc. Matched for consistency.

## Maple, Hard,

Maple has a creamy white texture with hard maple being harder and less porous than soft maple. There may be slightly more color variations in soft maple.

# Wormy Maple

Is a rustic type of soft maple with gray to almost black streaks mixed with white and worm holes throughout. This wood looks good in almost any finish depending on taste.

# **Gray Elm**

A whitish gray open-grained wood known for its feathered grain pattern.

## **Brown Maple**

A soft maple grade that ranges from white to brown or gray in color, and is used mostly for darker stains. Matched for grain, but not color.

### **Poplar**

Is a species of soft wood, white to light green in color best suited for painting and also a good choice for drawer sides.

### Red Oak, Select

An open-grained wood well known for its beautiful grain characteristics. Well matched for an even color and grain. Minimal pin knots and mineral streaks are allowed.

#### **Rustic Red Oak**

Brings out the beauty of natural wood with partially open knots, pin knots and mineral streaks etc. Carefully matched to insure uniformity.

### **Character Red Oak**

A grade where mineral streaking, pin knots and some of color, etc. is allowed. Best choice for darker stains or pair grade.

# Quarter-Sawn White Oak

Being quarter sawn, this wood type creates a mixture of straight grain, rays, and flecks, and is very beautiful when finished.

## White Oak

Much like red oak, but harder and heavier with a tight grain and lighter brown color.

#### **Black Walnut**

Heartwood of black walnut has light brown to dark brown, chocolate appearance with a purplish tint and dark streak throughout. A few pin knots and small clusters of knots are allowed.

# **WOOD HARDNESS**

# BY SPECIES

Janka Hardness Test: A measure of the hardness of wood, the test measures the force required to push a steel ball with a diameter of 11.28 millimeters (0.444 inches) into the wood to a depth of half the ball's diameter.

<b>Species</b> (Kiln-Dried)	Pressure to Mar (In Pounds)	KD Weight per BF/LB
Black Walnut	1,010	3.159
Cherry	950	2.881
Elm, Gray (American)	830	2.881
Hard Maple	1,450	3.523
Hickory & Pecan	1,820	4.135
Pine, Eastern White	380	2.020
Red Oak	1,290	3.494
Soft Maple	950	3.030
White Oak	1,360	3.825
Yellow Poplar	540	2.475



# CRISWELL FURNITURE

# **OPTIONS**

Each one of these beautiful, convenient options is available on all of our collections.



USB power ports



Hidden gun storage



Storage option CWF#10



Slideout tray



Full extension, soft-close, undermount drawer slides



Sliding jewelry wings on all #50 mirrors



Hidden jewelry drawer

# **Footboard Options**



Reinforced drawer bottom



Continuous rail low footboard



20" high low footboard



Face frame jewelry drawer option



Dovetail slats standard on all beds



We proudly put our name on everything we build.



Tagged with customer information

# BLOOMFIELD

With clean, unadorned lines, our Bloomfield Collection elevates tried-and-true simplicity with a laid-back line of contemporary bedroom furniture that makes looking natural appear effortless.



- A CWF #8131 6-DRAWER CHEST
- B CWF #8102 BLOOMFIELD BED
- C CWF #8121 3-DRAWER NIGHTSTAND
- CWF#8111 TALL DRESSER with CWF #8150 MIRROR

# STANDARD FEATURES

- 1" Solid Tops
- Flush Inset Drawers
- Hardwood Drawer Box
- Dovetail Drawers



# **QUICK SHIP OPTION**

Quick shipping available on this collection.





Shown:

Rustic Quarter-Sawn Wood with OCS 113 Michael's Cherry Finish, K6373-DMAC Hardware

# BLOOMFIELD

# COLLECTION

Experience the charm of a country bed and breakfast every morning in your own home with chests, nightstands, and more available from the Bloomfield Collection. Choose between the classic Bloomfield bed and the Bloomfield poster bed—either option will provide your home with a quiet refinement from one generation to the next.









- A CWF #8102 BLOOMFIELD BED Headboard 54"h, Footboard 271/2"h
- **B** CWF #8140 **LINGERIE CHEST** 24"w × 53"h × 19"d
- C CWF #8121 3-DRAWER NIGHTSTAND 24"w × 28"h × 19"d
- **D** CWF #8136 **8-DRAWER CHEST** 51¼"w × 45"h × 21"d







All dressers available in 60" width.



- A CWF #8131 6-DRAWER CHEST 58"w × 52½"h × 21"d
- **B** CWF #8111 **TALL DRESSER** 62"w × 41"h × 21"d
- C CWF #8150 MIRROR 52"w × 35"h
- CWF #8101 POSTER BED Headboard 60"h, Footboard 30"h
- CWF #8126 **ARMOIRE** 40"w × 72"h × 21"d; Optional: 2 shelves or garment rod



Free Hidden
Compartment on
any 5-Piece Bedroom
Combination Set.

# BROOKLYN



#### STANDARD FFATURES

- Solid Tops
- Dovetail Drawers
- Flush Inset Drawers
- Full Extension Slides
- Hardwood Drawer Boxes
   (5-Piece) N



This is one our most popular collections



# **BROOKLYN**



Create a bedroom suite that meets your needs with multiple options from this expansive collection. A choice of four nightstands lets you keep books and necessities close at hand. An extra roomy gentleman's chest, a chest on chest, and a double dresser offer beautiful storage solutions. And our TV stand offers plenty of space for the latest models.

- A CWF #602 PANEL BED Headboard 59"h, Footboard 27"h; Available in Twin, Full, Queen, King, and CA King
- B CWF #601 DELUXE BED Headboard 64"h, Footboard 27"h; Available in Twin, Full, Queen, King, and CA King







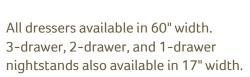














- A CWF #624 2-DRAWER NIGHTSTAND 21"w × 261/4"h × 201/4"d
- **B** CWF #625 **1-DRAWER NIGHTSTAND** 21"w × 261/4"h × 201/4"d
- C CWF #620 1-DRAWER 2-DOOR NIGHTSTAND 25"w × 29¾"h × 20¼"d
- **D** CWF #621 **3-DRAWER NIGHTSTAND** 25"w × 29¾"h × 20¼"d
- **E** CWF #627 **1-DRAWER OPEN NIGHTSTAND** 22½"w × 29¾"h × 20¼"d
- F CWF #650 **DELUXE MIRROR** 57"w × 32"h; Shown with leaded mirror
- **G** CWF #611 **TALL DRESSER** 66"w × 43¼"h × 20¼"d



Free Hidden
Compartment on
any 5-Piece Bedroom
Combination Set.

















- A CWF #626 **2-PIECE ARMOIRE** 41"w × 73¼"h × 24¾"d; Optional: 2 cedar shelves and garment rod, DVD shelf, pocket doors
- **B** CWF #630 **CHEST ON CHEST** 39"w × 63"h × 201/4"d
- C CWF #631 CHEST OF DRAWERS 39"w × 53"h × 201/4"d
- **D** CWF #640 **LINGERIE** 25"w × 57¾"h × 20¼"d
- ECWF #665 TV STAND 48"w × 40"h × 201/4"d
- F CWF #675 TV STAND 63"w × 40"h × 201/4"d
- $\ensuremath{\text{\textbf{CWF}}}\xspace$  CWF #2477 BROOKLYN WALL MIRROR 46% "w ×  $25\ensuremath{\text{"h}}\xspace$
- EXECUTE #651 LANDSCAPE MIRROR 373/4"w × 32"h; Standard: Flat mirror













- A CWF #635 GENTLEMAN'S CHEST 57½"w × 53"h × 20¼"d; Optional: Garment rod
- E CWF #2476-LG BROOKLYN WALL MIRROR 26½"w × 38½"h
- CWF #2435-101 BROOKLYN JEWELRY 24½"w × 36½"h × 5"d; Standard: Flat mirror
- CWF #2471-LG BROOKLYN WALL MIRROR 41"w × 28"h
- ECWF #2472 BROOKLYN WALL MIRROR 27¾"w × 48"h

Need a beautiful mirror to add flair to that empty space on the wall? Perhaps you are looking for a gun cabinet to make a classy statement in your home or a safe place to keep your jewelry at its best. Look no further than the Brooklyn Collection!







- A CWF #1012-200 GUN CABINET 26"w × 701/2"h × 18"d
- $\blacksquare$  CWF #1025-101-5 **BROOKLYN JEWELRY** 26"w × 72"h × 18"d
- C CWF #1027-101-5 **BROOKLYN JEWELRY** 26"w × 69"h × 18"d







- A CWF #1053 BROOKLYN LEANER WITH SUPPORT 24"w × 70½"h × 13½"d
- **B** CWF #1054 **BROOKLYN LEANER WITH SUPPORT** 24"w × 69"h × 13½"d
- C CWF #1053-300 RIFLE CABINET 26½"w × 71"h × 24"d



 $\mathbf{B}$ 

The Charland Bedroom Collection features a beautiful panel bed.

From traditional to contemporary, the bold lines and inviting features of this collection are sure to enrich any room. A variety of pieces and configurations gives one to ability select and personalize this collection to best coordinate with their home's style.

- A CWF #6101 QUEEN BED
- B CWF #6111 TALL 9-DRAWER DRESSER WITH CWF #6150 MIRROR
- C CWF #6125 1-DRAWER NIGHT STAND W/SHELF
- D CWF#6131 CHEST

# STANDARD FEATURES

- 1" Solid Tops with a slight curve on the front edge Full Extension Slid



### **QUICK SHIP OPTION**



# CHARLAND



- Available in Twin, Full, Que
- #6102 CHARLAND BED Headboard 58"h, Footboard 17"h; Available in Twin, Full, Queen, King, and CA King











- A CWF #6131 CHEST OF DRAWERS 36"w × 53"h × 20"d
- E CWF#6111 TALL 9- DRAWER DRESSER 56"w × 43"h × 20"d
- C CWF#6150 MIRROR 431/2"w 31"h
- D CWF #6112 STANDARD 7-DRAWER DRESSER 56" wx33"h × 20"d
- ECWF #6149 MIRROR 43½"w × 37"h
- F CWF #6121 3-DRAWER NIGHT STAND 211/4"w × 30"h × 19" d
- CWF #6125 1-DRAWER NIGHT STAND W/SHELF 211/4"w× 30'h x 19"d
- **EXECUTE** #6127 **1- DRAWER NIGHT STAND** 1/4"W× 30"H × 19"D



Free Hidden
Compartment on
any 5-Piece Bedroom
Combination Set.

# CHLOE



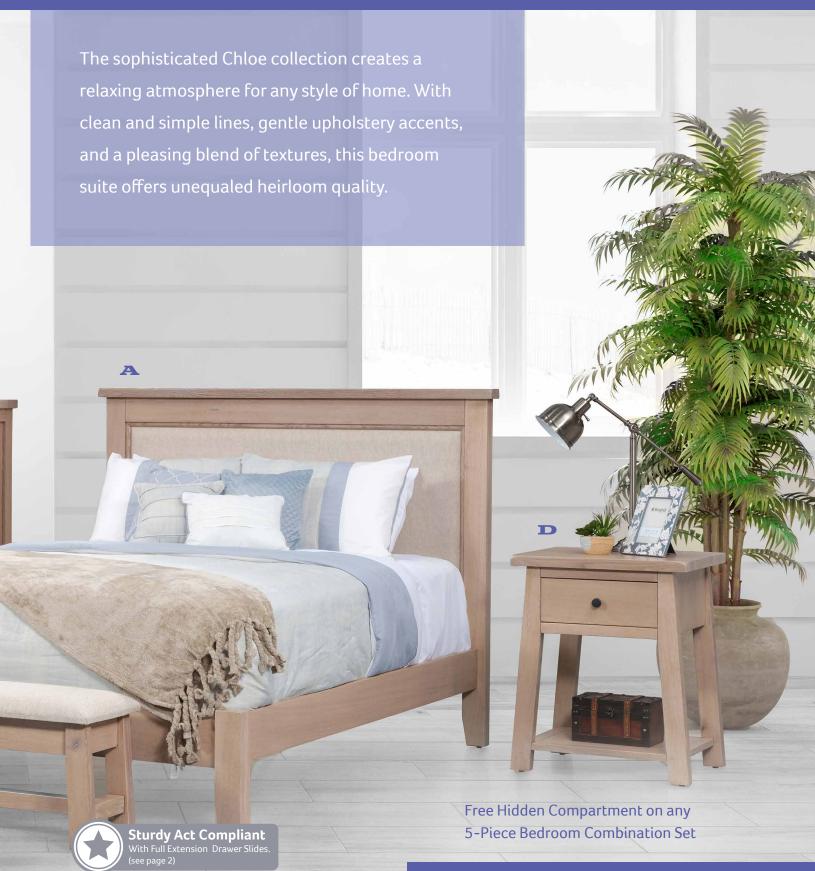
### STANDARD FEATURES

- 1½\* Solid Tops
- Circular Sawn Tops
- Flush Inset Drawers
- Hardwood Drawer Box
- Dovetail Drawers
   Full Extension Slides



### **QUICK SHIP OPTION**

Quick shipping available on this collection.



# CHLOE



- B CWF #2502 CHLOE WOOD PANEL BED Headboard 50"h, Footboard 17"h
- Available in Twin, Full, Queen, King, and CA King

  CWF #2504 CHLOE BED Headboard 50"h, Footboard 17"h
- Available in Twin, Full, Queen, King, and CA King
- CWF #2505 CHLOE CANE BED Headboard 51½"h, Footboard 17"h Available in Twin, Full, Queen, King, and CA King





- A CWF #2531 6-DRAWER CHEST 39½"w × 52"h × 20½"d
- **B** CWF #2511 **9- DRAWER DRESSER** 60"w × 43"h × 201/2"d
- C CWF #2550 MIRROR 43"w × 30"h
- **D** CWF #2512 **7- DRAWER DRESSER** 60"w × 33"h × 20½"d
- **EE** CWF #2549 **MIRROR TALL** 43"w × 40"h



Free Hidden Compartment on any 5-Piece Bedroom Combination Set.

# CHLOE









- #2527 1-DRAWER NIGHT STAND, OPEN SHELF 24½\*w x 30"h × 20½"d
- **B** CWF #2525 **1-DRAWER NIGHT STAND** 24½"w x 30"h × 20½"d
- C CWF #2521 3-DRAWER NIGHT STAND 22"w× 30"h x 201/2"d
- **D** CWF #2544 **BENCH** 44"w x 17'h x 14"d





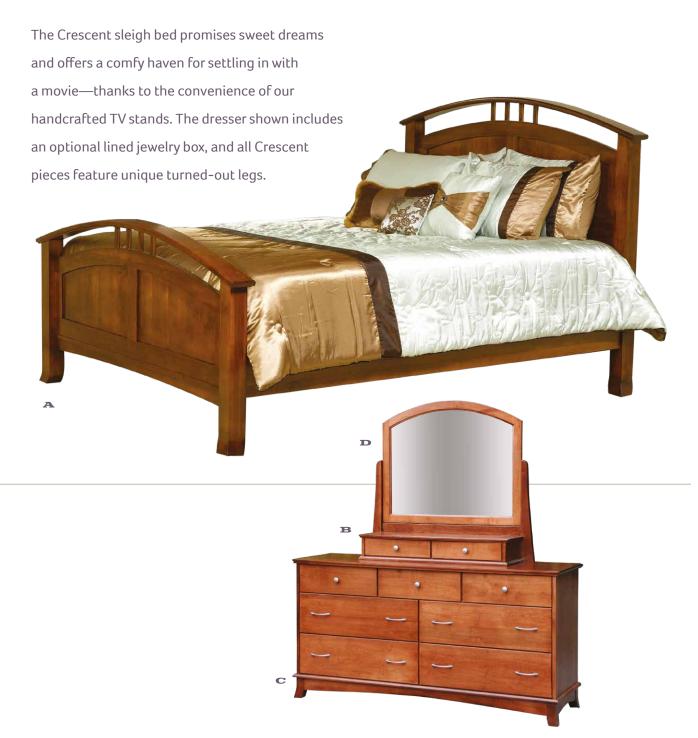
# CRESCENT



- 1" Solid Tops
- Dovetail Drawers
- · Flush Inset Drawe
- Full Extension Slides
- Hardwood Drawer Boxes Round Front Corners



# CRESCENT



- A CWF #702 CRESCENT PANEL BED with high footboard; Headboard 58"h, Footboard 33½"h; Available in Twin, Full, Queen, King, and CA King

   CWF #768 2-DRAWER JEWELRY BOX 38"w × 6"h × 14"d
- CWF #712 DOUBLE DRESSER 65½"w × 34¾"h × 20¾"d; Shown with CWF #767 MIRROR and #768 2-DRAWER JEWELRY BOX (velvet-lined drawers)

  CWF #767 MIRROR 36"w × 30"h





- A CWF #725 1-DRAWER NIGHTSTAND 21½"w × 27½"h × 20¾"d
- $\blacksquare$  CWF #724 **2-DRAWER NIGHTSTAND** 21½"w × 27½"h × 20¾"d
- $\blacksquare$  CWF #720 **1-DRAWER 2-DOOR NIGHTSTAND** 24½"w × 30½"h × 20¾"d
- **D** CWF #721 **3-DRAWER NIGHTSTAND** 24½"w × 30½"h × 20¾"d
- **EE** CWF #740 **LINGERIE** 24½"w × 56"h × 20¾"d
- F CWF #711 TALL DRESSER 65½"w × 43"h × 20¾"d
- **C** CWF #750 **MIRROR** 54"w × 32"h



Free Hidden
Compartment on
any 5-Piece Bedroom
Combination Set.











- **A** CWF #730 **CHEST ON CHEST** 38½"w × 60"h × 20¾"d
- **IB** CWF #715 **4-DRAWER CHEST** 38½"w × 34"h × 20¾"d
- CWF #731B CHEST OF DRAWERS 38½"w × 52"h × 20¾"d; Shown with blanket drawer
- D CWF #711B **TALL DRESSER** 65½"w × 43"h × 20¾"d; With blanket drawers







A CWF #735 GENTLEMAN'S CHEST 55"w × 52"h × 20¾"d; Standard: 3 shelves; Optional: Garment rod

 $\textbf{B} \ \text{CWF \#726 ARMOIRE 421} \text{''} \text{w} \times 66 \text{''} \text{h} \times 25 \text{\%''} \text{d}; Optional: 2 cedar shelves and garment rod, DVD shelf and pocket doors}$ 

 ${\hbox{\it C}}$  CWF #765 TV STAND 48"w × 39"h × 203/4"d; Standard: Tinted glass, 1 shelf behind doors

# DENALI

#### COLLECTIO





B CWF #3103 DELUXE DENALI BED

C CWF #3127 1-DRAWER OPEN NIGHTSTAND

CWF #3131 CHEST OF DRAWERS

- 1 1/4" Solid Tops
- Dovetail Drawers
- Fluch Incot Draw
- Full Extension Slide
- Hardwood Drawer Boxes
- es Softened Front Corners



This is one our most popular collections



## DENALI



- A CWF #3103 DENALI DELUXE BED Headboard 61"h, Footboard 31"h
- B CWF #3104 DENALI BED Headboard 72"h, Footboard 31"h
- C CWF #3120 **1-DRAWER 2-DOOR NIGHTSTAND** 241/2"w × 30"h × 21"d
- D CWF #3121 3-DRAWER NIGHTSTAND 241/2"w × 30"h × 21"d
- ECWF#3127 1-DRAWER OPEN NIGHTSTAND 22¼"w × 30"h × 21"d

3-drawer and 1-drawer nightstands also available in 17" width.














- A CWF #3111 TALL DRESSER 66"w × 42"h × 21"d
- **E** CWF #3150 **MIRROR** 54"w × 42"h
- CWF #3102 **DENALI BED** Headboard 54¼"h, Footboard 28½"h; Shown with #005 Drawer Unit
- **D** CWF #3131 **CHEST** 40½"w × 54"h × 21"d
- ECWF #3135 GENTLEMAN'S CHEST 58"w × 54"h × 21"d; Standard: 3 adjustable shelves; Optional: Garment rod



Free Hidden
Compartment on
any 5-Piece Bedroom
Combination Set.

# DUCHESS



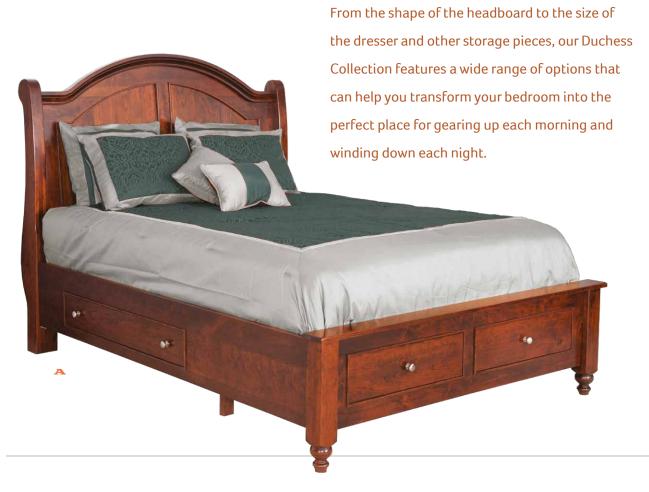
- B CWF #900 SLEIGH BED with CWF #002 DRAWER UNIT
- C CWF #925 1-DRAWER NIGHTSTAND
- CWF #911 TALL DRESSER with CWF #950 MIRROR

- 1" Solid Tops

- Hardwood Drawer Box



## **DUCHESS**









- A CWF #900 SLEIGH BED Headboard 60"h, Footboard 20"h; Shown with #002 Drawer Unit (available on any bed)
- **B** CWF #920 **1-DRAWER 2-DOOR NIGHTSTAND** 25"w × 30"h × 20%"d
- C CWF #921 **3-DRAWER NIGHTSTAND** 25"w × 30"h × 20%"d
- D CWF #901 DUCHESS PANEL BED Headboard 56"h, Footboard 16"h; Available in Twin, Full, Queen, King, and CA King









1 20

All dressers available in 60" width. 3-drawer, 2-drawer, and 1-drawer nightstands also available in 17" width.

- A CWF #925 1-DRAWER NIGHTSTAND 21½"w × 27"h × 20%"d
- **B** CWF #924 **2-DRAWER NIGHTSTAND** 21½"w × 27"h × 20%"d
- C CWF #911 TALL DRESSER 66"w × 431/2"h × 201/8"d
- **CWF #950 MIRROR** 53½"w × 32"h
- ECWF #950 MIRROR 53½"w × 31%"h
- F CWF #912 **DRESSER** 66"w × 34"h × 20½"d
- **G** CWF #949 **MIRROR** 53½"w × 38"h





Free Hidden Compartment on any 5-Piece Bedroom Combination Set.





Armoire shown open











- $\textbf{ARMOIRE} \ 40"w \times 74"h \times 23\%"d; Optional: 2\ cedar\ shelves\ and\ garment\ rod,\ DVD\ shelf\ and\ pocket\ doors$
- E CWF #951 LANDSCAPE MIRROR 39"w × 33"h
- C CWF #940 **LINGERIE** 24%"w × 58"h × 20%"d
- $\blacksquare$  CWF #975 TV STAND 621/4"w × 40"h × 201/4"d; Standard: Tinted glass, 1 shelf behind door
- $\blacksquare$  CWF #965 TV STAND 48"w × 40"h × 20%"d; Standard: Tinted glass, 1 shelf behind door







- A CWF #931 **CHEST OF DRAWERS** 38¾"w × 56½"h × 20%"d
- B CWF #935 **GENTLEMAN'S CHEST** 55¼"w × 53¼"h × 20%"d; Standard: 3 adjustable shelves; Optional: Garment rod
- C CWF #930 CHEST ON CHEST 38¾"w × 64"h × 20%"d

# EASY TYMES COLLECTION

Transform your bedroom into a haven of timeless comfort, and see why these pieces live up to their name. Drawing upon Mission, Shaker and Farmhouse styles, the Easy Tymes collection effortlessly combines simplicity and rustic charm. The versatile storage options feature inset, flatpanel drawers with proportions that add to a feeling of understated elegance.



- 1" Tops
- Flush Inset Drawers
- Hardwood-Dovetailed **Drawer Boxes**
- Full Extension Drawer Slides



#### **QUICK SHIP OPTION**

Quick shipping available on this collection.



#### THE

## **EASY TYMES**









3-drawer, 2-drawer, and 1-drawer nightstands also available in 17" width.

- A CWF #7501 BED Headboard 52¼"h, Footboard 22¼"h
- **B** CWF #7527 **1-DRAWER NIGHTSTAND** 21"w × 29"h × 201/4"d
- C CWF#7525 1-DRAWER NIGHT STAND W/SHELF 21"w × 29"h × 201/4"d
- **D** CWF #7521 **3-DRAWER NIGHTSTAND** 21"w × 29"h × 20¼"d





C







All dressers available in 60" width.

- A CWF #7531 6-DRAWER CHEST 381/2"w × 51"h × 201/4"d
- **B** CWF #7549 **MIRROR** 42%"w × 39¾"h
- C CWF #7512 **DOUBLE DRESSER** 60"w × 32"h × 201/4"d
- D CWF #7550 MIRROR 42%"w × 29¾"h
- **ES** CWF #7511 **TALL DRESSER** 60"w × 42"h × 20¼"d



Free Hidden Compartment on any 5-Piece Bedroom Combination Set.



With an unmistakable look cherished for its enduring style and beauty, our Empire Mission Collection features the simple lines and grounded structure you expect. Moreover, we have a full range of beautiful storage options that allow you to choose the pieces that complement your lifestyle.



- 1" Solid Tops
  - Solid Tops Dovetali Draw
- Flush Inset DrawersSolid Oak Drawer Boxes
- Full Extension Slides



This is one our most popular collections



#### THE

## **EMPIRE MISSION**



- A CWF #802 **SPINDLE BED** Headboard 56"h, Footboard 36"h; Available in Twin, Full, Queen, King, and CA King
- IB CWF #801 PANEL BED Headboard 56"h, Footboard 36"h; Available in Twin, Full, Queen, King, and CA King
- CWF #8001 ANTIQUE PANEL BED Headboard 53"h, Footboard 28"h; Available in Twin, Full, Queen, King, and CA King





3-drawer nightstand also available in 17" width.





- A CWF #803 MISSION BED Headboard 52½"h, Footboard 37½"h; Available in Twin, Full, Queen, King, and CA King
- IB CWF #803 MISSION HEADBOARD With #004 Drawer Unit; Headboard 52½"h, Footboard 20"h; 2 blanket drawers, 4 side doors; 26,788 cubic inches of storage
- D CWF #820 1-DRAWER 2-DOOR NIGHTSTAND 24¾"w × 29"h × 20¾"d; Standard: Sliding tray



Free Hidden
Compartment on
any 5-Piece Bedroom
Combination Set.



A choice of beds and dressers, plus a classic six-drawer chest, make it easy to create an Empire Mission bedroom that's uniquely yours. Every piece features the classic simplicity that allows for all sorts of beautiful bedroom decorating options and accessories.



**△** CWF #811 **TALL DRESSER** 66"w × 43"h × 20¾"d

**B** CWF #850 **MIRROR** 54"w × 321/2"h

C CWF #831 CHEST OF DRAWERS 40"w × 52"h × 20¾"d







 $\blacksquare$  CWF #835 **GENTLEMAN'S CHEST** 58½"w × 52"h × 20¾"d; Standard: 3 adjustable shelves; Optional: Garment rod

**IB** CWF #840 **LINGERIE** 24¾"w × 49"h × 20¾"d

CWF #826 2-PIECE ARMOIRE 41¼"w×72"h×23¾"d; Optional: 2 cedar shelves and garment rod, DVD shelf and pocket doors

# FARMHOUSE



- 1 ½" Solid Tops
- Full Extension Slides
- Flush Inset Drawers
- (5 Piece) Mitered Drawer Fron
- Hardwood Drawer Boxes
- wer Boxes Softened Front Corners
- **Dovetail Drawers**



# FARMHOUSE

#### COLLECTION



Our Farmhouse and Farmhouse Heritage Collections can be used interchangeably; the case pieces are identical, but you can choose the top that you like best. If you prefer reclaimed tops, choose the Farmhouse Heritage. If your style is more traditional, then the Farmhouse Collection is the one for you!

A CWF #6001 FARMHOUSE BED Headboard 54"h, Footboard 20"h; Available in Twin, Full, Queen, King, and CA King







- **B** CWF #6051 **LANDSCAPE MIRROR** 32½"w × 38½"h
- C CWF #6031 CHEST OF DRAWERS 39"w × 52½"h × 20"d
- CWF #6012 DOUBLE DRESSER 60"w × 33"h × 20"d
- **CWF #6051 LANDSCAPE MIRROR** 32½"w × 38½"h



Free Hidden
Compartment on
any 5-Piece Bedroom
Combination Set.









3-drawer, 2-drawer, and 1-drawer nightstands also available in 17" width. Make a dramatic impression with this elegant bedroom suite. Choose from two nightstands, a dresser, and a gentleman's chest to get plenty of storage space, keeping your belongings neat and organized.



- A CWF #6027 1-DRAWER NIGHTSTAND 22"w × 301/2"h × 20"d
- B CWF #6024 2-DRAWER NIGHTSTAND 22"w × 28"h × 20"d
- C CWF #6021 3-DRAWER NIGHTSTAND 25"w × 301/2"h × 20"d
- $\blacksquare$  CWF #6020 **1-DRAWER 2-DOOR NIGHTSTAND** 25"w × 30½"h × 20"d
- ECWF #6035 GENTLEMAN'S CHEST 56½"w × 52½"h × 20"d; Standard: 3 adjustable shelves; Optional: Garment rod

#### **CHOOSE YOUR**

## **RUSTIC OPTIONS**

#### Hand-planed distressed samples



Plank hand planed; Hand-worn edge; Medium distressed

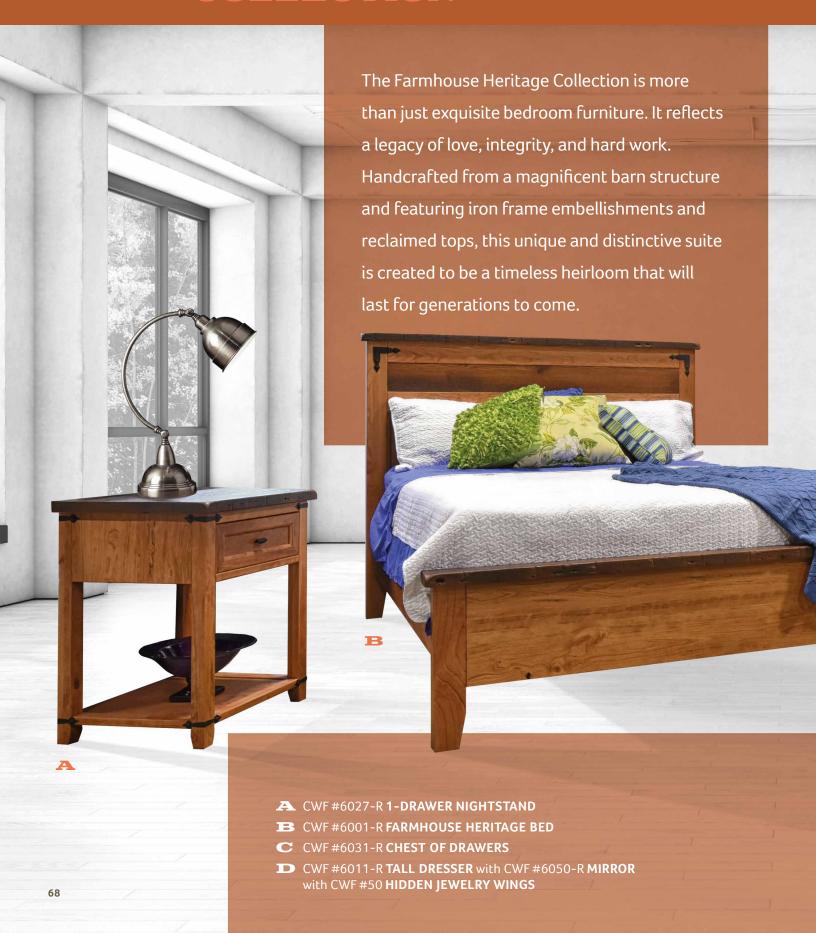


Ridge hand planed; Hand-hewn edge; Medium distressed



Rolling hand planed; Hand-worn edge

## **FARMHOUSE HERITAGE**



- $1\frac{1}{2}$ " Solid Tops (Reclaimed Only) Full Extension Slides
- (5 Piece) Mitered Drawer Front



This is one our most popular collections



#### THE

### **FARMHOUSE HERITAGE**

#### COLLECTION

#### THE STORY BEHIND THE FARMHOUSE HERITAGE COLLECTION

American Barns: they stood strong for many long years—models of craftsmanship and tradition.

Representations of closeness to homeland and family. Symbols of close-knit, strong communities.

Many were the cherished occasions and beloved kin these stately structures hosted. Many were the storms that pelted the timbers, revealing the solid foundations upon which they rested. Many were the bales of hay piled high in the ample storage spaces.

Years passed. Things changed. Their portly grace succumbed to the weathering forces that beat

upon them. Evening shadows cast their forms upon desolate frameworks. Empty echoes of yesteryears filled the dusty corners, creating a sense of peace. Swallows glided silenty to their nests on towering beams.

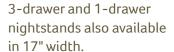
Out of the solitude arises unique activity—new life and direction. Painstakingly dismantling the barns yields something novel from the old. With the skill of an artisan's hand, this rustic hardwood is transformed into the Farmhouse Heritage Collection.

Because preserving a legacy of love, integrity, and hard work is as important to us as it is to you, we protect every fine detail, creating a masterpiece of beauty that will last for generations to come.



- CWF #6001-R FARMHOUSE HERITAGE BED Headboard 54"h, Footboard 20"h; Available in Twin, Full, Queen, King, and CA King
- E CWF #6002 FARMHOUSE BED Headboard 54"h, Footboard 20"h













- ▲ CWF #6020-R **1-DRAWER 2-DOOR NIGHTSTAND** 25"w × 30½"h × 20"d
- **B** CWF #6021-R **3-DRAWER NIGHTSTAND** 25"w × 30½"h × 20"d
- C CWF #6027-R 1-DRAWER NIGHTSTAND 22"w × 30½"h × 20"d
- CWF #6003-R FARMHOUSE HERITAGE BED Headboard 59"h, Footboard 20"h Available in Twin, Full, Queen, King, and CA King
- ECWF #6012-R DOUBLE DRESSER 60"w × 33"h × 20"d
- F CWF #6051-R LANDSCAPE MIRROR 32½"w × 38½"h



All dressers available in 60" width.

Free Hidden
Compartment on
any 5-Piece Bedroom
Combination Set.





Form your own special memories with this collection.

With the beautiful options produced in this set, you can design a layout that best fits your style, and begin to create new moments with the ones you love!



- A CWF #6031-R CHEST OF DRAWERS 39"w × 52½"h × 20"d
- **B** CWF #6011-R **TALL DRESSER** 66"w × 42½"h × 20"d
- CWF #6050-R MIRROR 55"w × 32½"h × 1½"d





A CWF #6035-R **GENTLEMAN'S CHEST** 56½"w × 52½"h × 20"d; Standard: 3 adjustable shelves; Optional: Garment rod B CWF #6026-R **ARMOIRE** 38½"w × 72"h × 22"d; Optional: 2 cedar shelves and garment rod, DVD shelf and pocket doors

## GLENDALE

COLLECTION



A CWF #5111 TALL DRESSER with CWF #5150 MIRROR

C CWF #5121 3-DRAWER NIGHTSTAND

**D** CWF #5131 **6-DRAWER CHEST** 

**B** CWF#5101 **BED** 

- Sold Wood Tops and Sides
- Dovetail Assembly
- Hardwood Drawer Boxes
- Dovetail Drawers
- Full Extension Drawer Slides
- Flush Drawers (Inset)

If you want a bedroom set that brings a matter-of-fact elegance to your home, explore the warmth and sophistication of our meticulously detailed Glendale Collection.











Shown:
Rustic Quarter-Sawn Wood with SP-10 Barnwood Finish, P3191-DAC Knob, K525-96-DBAC Pull

## GLENDALE

#### COLLECTION

beds, dressers, and nightstands create a distinguished space that is as calming as it is welcoming. In addition to two bed designs, six- and nine-drawer dresser models complement nightstands with dovetail corners and one, two, or three drawers. Sensible and pragmatic, the Glendale Collection provides luxury and comfort for all to enjoy.

Featuring clean, right angles and recessed drawers, these











3-drawer, 2-drawer, and 1-drawer nightstands also available in 17" width.

- A CWF #5101 BED Headboard 56"h, Footboard 20"h
- **B** CWF #5125 **1-DRAWER NIGHTSTAND** 20"w × 25"h × 19"d
- C CWF #5124 **2-DRAWER NIGHTSTAND** 20"w × 25"h × 19"d
- **D** CWF #5121 **3-DRAWER NIGHTSTAND** 23"w × 29"h × 19"d
- ECWF#5120 1-DRAWER 2-DOOR NIGHTSTAND 23"w × 29"h × 19"d







All dressers available in 60" width.



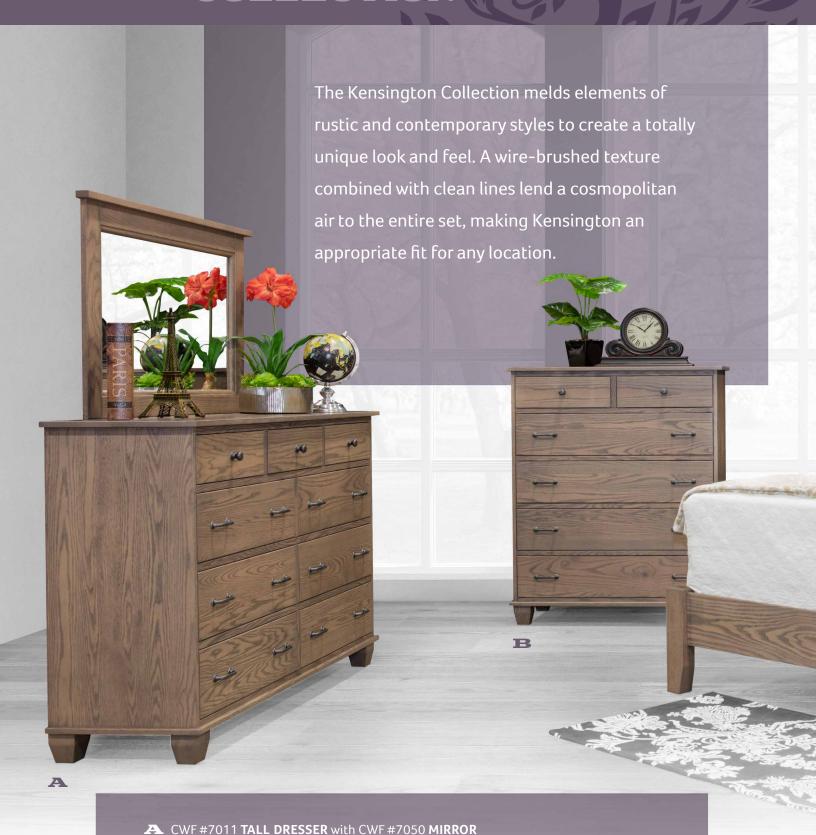


- ▲ CWF #5140 **LINGERIE CHEST** 20"w × 54"h × 19"d
- **B** CWF #5149 **MIRROR** 54"w × 441/2"h
- C CWF#5112 **DOUBLE DRESSER** 60"w × 33"h × 19"d
- **D** CWF #5131 **6-DRAWER CHEST** 38½"w × 52"h × 19"d
- **E** CWF #5111 **TALL DRESSER** 66"w × 41"h × 19"d
- F CWF #5150 MIRROR 54"w × 381/2"h



Free Hidden Compartment on any 5-Piece Bedroom Combination Set.

### THE **KENSINGTON**



- **IB** CWF #7031 **CHEST OF DRAWERS**
- C CWF #7003 KENSINGTON FABRIC PANEL BED
- CWF #7021 3-DRAWER NIGHTSTAND

- Solid Tops & Side Panels Dovetail Drawer
- Flush Inset Drawers
- Full Extension Slides
- Hardwood Drawer Box



#### **QUICK SHIP OPTION**

Quick shipping available on this collection.



## KENSINGTON

#### COLLECTION



Adorn your bedroom with a complete

A CWF #7002 KENSINGTON PANEL BED Headboard 54"h, Footboard 16"h; Available in Twin, Full, Queen, King, and CA King

CWF #7003 KENSINGTON FABRIC PANEL BED Headboard 60"h, Footboard 16"h; Available in Twin, Full, Queen, King, and CA King





- A CWF #7031 CHEST OF DRAWERS 41"w × 51"h × 191/4"d
- **IB** CWF #7021 **3-DRAWER NIGHTSTAND** 22"w × 29"h × 19¼"d
- C CWF #7011 TALL DRESSER 60"w × 43"h × 191/4"d
- **D** CWF #7050 **MIRROR** 43"w × 29½"h



Free Hidden Compartment on any 5-Piece Bedroom Combination Set.





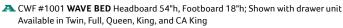
## KINGSTON

#### COLLECTION



Create a bedroom suite that exceeds your expectations with this expansive collection. A choice of four nightstands lets you keep books and necessities close at hand. An extra roomy gentleman's chest, a chest on chest, and a double dresser offer beautiful storage solutions.

And our TV stand provides plenty of space for the latest models.



CWF #1003 SPINDLE BED Headboard 50"h, Footboard 16"h; Available in Twin, Full, Queen, King, and CA King













All dressers available in 60" width.

- ▲ CWF #1035 GENTLEMAN'S CHEST 56"w × 52"h × 20"d; Standard with 3 adjustable shelves; Optional: Garment rod
- B CWF #1004 KINGSTON FABRIC PANEL BED Headboard 50"h, Footboard 16"h
- C CWF #1005 KINGSTON WOOD PANEL BED Headboard 50"h, Footboard 16"h
- D CWF #1050 LANDSCAPE MIRROR 54"w × 38½"h
- **E** CWF #1011 **TALL DRESSER** 66"w × 42"h × 20"d



Free Hidden Compartment on any 5-Piece Bedroom Combination Set.









3-drawer, 2-drawer, and 1-drawer nightstands also available in 17" width.





- $\blacksquare$  CWF #1027 **1-DRAWER NIGHTSTAND** 21¼"w × 27½"h × 20"d
- **B** CWF #1024 **2-DRAWER NIGHTSTAND** 211/4"w × 271/2"h × 20"d
- C CWF #1021 3-DRAWER NIGHTSTAND 25"w × 30"h × 20"d
- D CWF #1020 1-DRAWER 2-DOOR NIGHTSTAND 25"w × 30"h × 20"d
- **CWF #1012 DOUBLE DRESSER** 60"w × 32½"h × 20"d
- F CWF #1026 **2-PIECE ARMOIRE** 39"w × 72"h × 22"d; Optional: Cedar shelves, garment rod, DVD shelf, pocket doors










- A CWF #1040 LINGERIE 25"w × 56"h × 20"d
- **B** CWF #1030 **2-PIECE CHEST ON CHEST** 39"w × 59"h × 20"d
- C CWF #1031 **6-DRAWER CHEST** 39"w × 52"h × 20"d; Optional: Hidden jewelry drawer
- D CWF #1065 **TV STAND** 49"w × 40"h × 20"d; Standard: 2 adjustable shelves

# MERIDIAN



- 1" Solid Tops

- Hardwood Drawer Boxes Rounded Front Corners

With clean lines and elegant smooth curves that are the result of our special steaming process, Meridian is a fantastic choice when you're seeking a more casual bedroom. Enjoy this sleek, updated design that offers the perfect combination of elegance and cutting edge style.





#### THE

### **MERIDIAN**



- A CWF #504 MERIDIAN PANEL BED Headboard 59"h, Footboard 20"h; Available in Twin, Full, Queen, King, and CA King
- 📧 CWF #501 MERIDIAN LEATHER PANEL BED Headboard 59"h, Footboard 20"h; Available in Twin, Full, Queen, King, and CA King
- C CWF #502 MERIDIAN SLAT BED Headboard 57"h, Footboard 20"h; Available in Twin, Full, Queen, King, and CA King















3-drawer, 2-drawer, and 1-drawer nightstands also available in 17" width.

- CWF #900 MERIDIAN SLEIGH BED Headboard 60"h, Footboard 20"h; Shown with #002 Drawer Unit (available on any bed); Shown with Meridian footboard
- IB CWF #503 MERIDIAN ARCH PANEL BED Headboard 59"h, Footboard 20"h; Available in Twin, Full, Queen, King, and CA King
- CWF#525 1-DRAWER NIGHTSTAND 22"w × 26"h × 20%"d; Standard: Pullout tray
- D CWF #524 **2-DRAWER NIGHTSTAND** 22"w × 26"h × 20%"d; Standard: Pullout tray
- ECWF#520 1-DRAWER 2-DOOR NIGHTSTAND 25"w × 30"h × 20%"d
- F CWF #521 3-DRAWER NIGHTSTAND 25"w × 30"h × 20%"d
- CWF #535 GENTLEMAN'S CHEST 56"w x 50"h x 20%"d; Standard: 3 adjustable shelves; Optional: Garment rod





Free Hidden Compartment on any 5-Piece Bedroom Combination Set.





All dressers available in 60" width.

A



C

Our unique "chesser" combines the convenience of a mirrored dresser with the added storage of a chest of drawers.

- A CWF #511 TALL DRESSER 66"w × 41½"h × 20%"d
- B CWF #550 MIRROR 57"w × 31"h; Standard: Touch lighting
- CWF #551 LANDSCAPE MIRROR 52"w × 30"h
- **D** CWF #513 **CHESSER** 59"w × 74"h × 20%"d









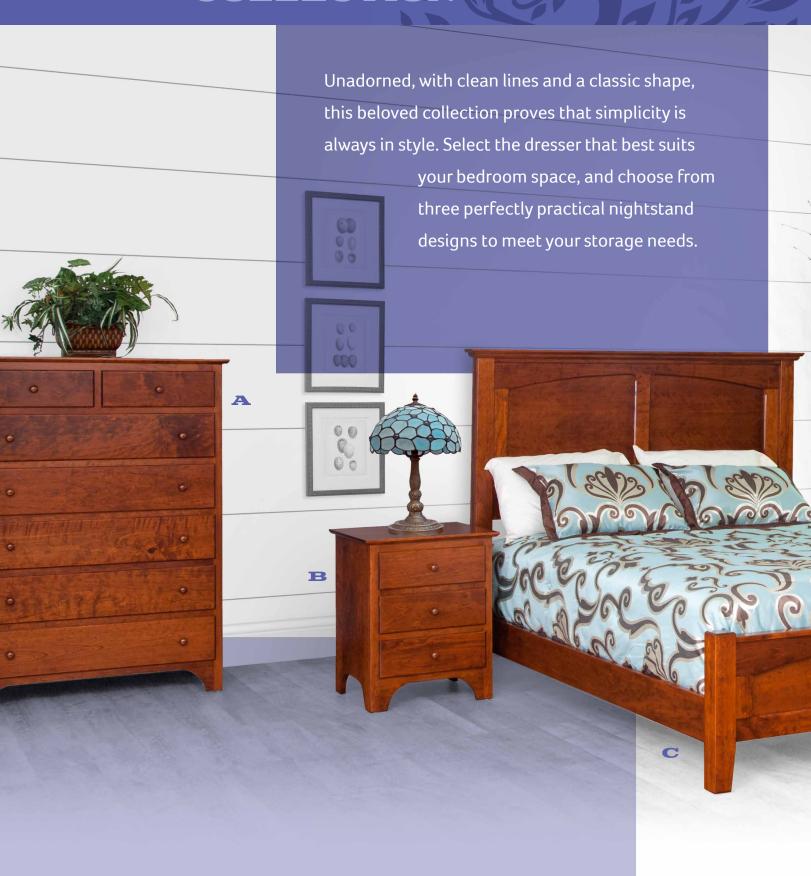


All dressers available in 60" width.

- A CWF #526 **ARMOIRE** 39"w × 67"h × 21"d;
  Optional: 2 cedar shelves and garment rod, DVD shelf and pocket doors
- **B** CWF #530 **CHEST ON CHEST** 38¾"w × 58"h × 20%"d
- C CWF #540 **LINGERIE** 24% "w × 58"h × 20% "d
- **D** CWF #531 **CHEST OF DRAWERS** 38¾"w × 50"h × 20%"d
- E CWF #512 **DRESSER** 66"w × 32"h × 20½"d



## SHAKER



- Solid Tops & Side Panels Full Extension Drawer Slides
- Hardwood Drawer Box
- Dovetail Drawers



### THE **SHAKER**



- 🔼 CWF #403 SHAKER PANEL BED Headboard 58"h, Footboard 21"h; Available in Twin, Full, Queen, King, and CA King
- 📭 CWF #403 SHAKER PANEL BED Headboard 58"h, Footboard 21"h; Shown with #001 Drawer Unit (available on any bed); Available in Twin, Full, Queen, King, and CA King
- CWF #402 BOOKCASE BED Headboard 511/2"h, Footboard 20"h; Optional: 2 sliding doors; Available in Twin, Full, Queen, King, and CA King















- A CWF #440 **LINGERIE** 22"w × 48"h × 19"d
- Detroinal: Canopy rail, finials;

  Available in Twin, Full, Queen, King, and CA King
- **C** CWF #445 **STEP STOOL** 16"w × 14"h × 17½"d
- D CWF #425 2-DRAWER NIGHTSTAND 22"w × 25"h × 19"d
- ECWF#424 1-DRAWER NIGHTSTAND 22"w × 25"h × 19"d
- F CWF #421 3-DRAWER NIGHTSTAND 22"w × 27"h × 19"d



Free Hidden
Compartment on
any 5-Piece Bedroom
Combination Set.







Optional jewelry box 44"w × 5½"h × 9½"d



2 hidden drawers



- $\triangle$  CWF #411 **TALL DRESSER** 66"w × 42½"h × 20"d
- B CWF #450 TALL DRESSER MIRROR 55½"w × 32½"h
- C CWF #433 **CHIFFOROBE** 51½"w × 69½"h × 21%"d; Standard: Adjustable shelves, flat panel sides, reversed panel doors; Optional: Garment rod
- DWF #415 **4-DRAWER DRESSER** 40"w × 31"h × 20"d;
  Available with large (30" × 37") or small (27½" × 34") rectangular mirrors
- ECWF #451 MIRROR 30"w × 37"h
- F CWF #468 JEWELRY DRAWERS 44"w × 5½"h × 9½"d
- G CWF #410 TRIPLE DRESSER 72½"w × 32½"h × 20"d; Standard: 9 drawers (2 hidden), reversed door panels; Optional: 1 shelf behind center doors, large mirror





Tall dressers, triple dressers, all-in-one "chessers": our Shaker Collection includes all of them for simple style that simplifies your life. Choose from dressers of just about every shape and size. Or add a classic chifforobe to your bedroom wish list; it combines plenty of shelves with an optional garment bar for longer wardrobe items. It's a perfect solution when closet space is at a minimum.









- 🔼 CWF #414 **5-DRAWER DRESSER** 40"w × 39"h × 20"d; Shown with small (27½" × 34") mirror; Available with large (30" × 37") mirror
- **B** CWF #452 **SMALL MIRROR** 27½"w × 34"h
- CWF #412 DRESSER 59"w × 32½"h × 20"d; Shown with optional mirror and jewelry box; Options: 3-drawer jewelry box, large mirror
- **D** CWF #451 **LARGE MIRROR** 30"w × 37"h
- E CWF #468 3-DRAWER JEWELRY BOX 44"w × 51/2"h × 91/2"d
- F CWF #413 CHESSER 541/4"w × 75"h × 20"d; Standard: 10 drawers, mirror on right; Optional: Mirror on left
- CWF #426 **2-PIECE ARMOIRE** 42¼"w × 72½"h × 22"d; Also available in 25" depth; Standard: Reversed panel doors, 1 drawer behind door; Optional: 2 cedar shelves, garment rod, pocket doors, DVD shelf, TV pullout swivel
- **EXECUTE** #431 **CHEST OF DRAWERS** 40"w × 56"h × 20"d

# TIMBERMILL



- A CWF #9011 TALL DRESSER with CWF #9050 DELUXE MIRROR
- B CWF#9027 1-DRAWER OPEN NIGHTSTAND
- C CWF#9001 TIMBERMILL PANEL BED
- **D** CWF#9021 **3-DRAWER NIGHTSTAND**
- E CWF #9031 6-DRAWER CHEST

- 1 ½" Solid Tops
- Softened Front Edges on Tops
- Hardwood Drawer Boxes Full Extension Drawer Slides

Our Timbermill Collection combines strong lines and defined right angles to form one of the more rugged sets in Criswell's line. Lend your home, lodge, or cottage the air of furnishings straight from a rustic mill in the mountains.







Shown: Rustic Cherry Wood with FC-3030 Kona Finish and K519-96 ABSB Hardware

## TIMBERMILL

#### COLLECTION



🕰 CWF #9001 TIMBERMILL PANEL BED Headboard 64"h, Footboard 20"h; Available in Twin, Full, Queen, King, and CA King





- A CWF #9020 1-DRAWER 2-DOOR NIGHTSTAND 251/4"w × 30"h × 201/4"d
- **B** CWF #9021 **3-DRAWER NIGHTSTAND** 25¼"w × 30"h × 20¼"d
- C CWF #9024 2-DRAWER NIGHTSTAND 22"w × 281/2"h × 201/4"d
- **D** CWF #9027 **1-DRAWER OPEN NIGHTSTAND** 22"w × 30"h × 20¼"d
- ECWF #9011 TALL DRESSER 66"w × 42½"h × 20¼"d
- **IF** CWF #9050 **DELUXE MIRROR** 56¼"w × 34"h × 2½"d



Free Hidden Compartment on any 5-Piece Bedroom Combination Set.







- ▲ CWF #9012 **DOUBLE DRESSER** 60"w × 33"h × 20¼"d
- **IB** CWF #9051 **ARCH MIRROR** 36"w × 40"h × ¾"d
- C CWF #9031 6-DRAWER CHEST 40"w × 52"h × 201/4"d
- **D** CWF #9035 **GENTLEMAN'S CHEST** 57½"w × 52"h × 20¼"d







### DRAWER UNITS



- A DRAWER UNIT 1 Drawers on both sides. Shown here on the Crescent Panel Bed.
- $\begin{tabular}{ll} \blacksquare Box \end{tabular} \begin{tabular}{ll} \textbf{DRAWER UNIT 2} Shown here on the Sleigh Bed with Meridian footboard. \\ \end{tabular}$
- C DRAWER UNIT 3 Drawers on both sides. Shown here on the Empire Mission Bed.



DRAWER UNIT 5 – Shown here on the Denali Bed with a tall footboard option.


DRAWER UNIT 6 – Shown here on the Denali Bed with a tall footboard option.

DDAWED HINITS

# BEDS FOR EVERY TASTE

Pleasant dreams await with our beautiful selection of bed styles. From daybeds and bunk beds to a full range of bed frames designed for larger mattresses, our choices make it easy to create bedrooms that promise sweet slumber. Designed to coordinate with any collection, all of our beds offer unlimited décor possibilities.

## PICK YOUR OWN UNIQUE STYLE



### STANDARD FEATURES

- Solid Wood Panels and Posts
- Dovetail Bed Slats
- Lag & Bolt Rail System

#### **BED OPTIONS**

- $\bullet$  Drawer unit available on any bed
- Platform available for any bed (this will eliminate the need for a box spring)



### BEDS AVAILABLE IN TWIN, FULL, QUEEN, KING, AND CALIFORNIA KING SIZES





- A CWF #1192 ARCH PANEL BED Headboard 47"h, Footboard 36"h
- ES CWF #1189 ARLINGTON BED Headboard 55"h, Footboard 25"h



- A CWF #1186 AVON BED Headboard 56"h, Footboard 27"h
- CWF #2005-CB **BEADED PANEL COUNTRY BED** Headboard 47"h, Footboard 12½"h
- CWF #1184 BERKSHIRE BED Headboard 52"h, Footboard 30"h





- A CWF #8102 BLOOMFIELD BED Headboard 54"h, Footboard 271/2"h
- IB CWF #8101 BLOOMFIELD POSTER BED Headboard 60"h, Footboard 30"h
- CWF #1185 BROOKFIELD BED Headboard 62"h, Footboard 301/2"h



- A CWF #601 BROOKLYN DELUXE BED Headboard 64"h, Footboard 27"h
- B CWF #602 BROOKLYN PANEL BED Headboard 59"h, Footboard 27"h
- CWF #1102 CAMBRIA BED Headboard 55"h, Footboard 33"h





- A CWF #1100 CARLISLE SHAKER BED Headboard 54¾"h, Footboard 27¾"h
- B CWF # 1116 CATHEDRAL CREST Headboard 53"h, Footboard 30"h
- CWF # 6101 CHARLAND BED Headboard 51"h, Footboard 22"h



- A CWF #6102 CHARLAND BED Headboard 58"h, Footboard 17"h
- $\blacksquare$  CWF #2505 **CHLOE CANE BED** Headboard 51½"h, Footboard 17"h
- CWF #2504 CHLOE BED Headboard 50"h, Footboard 17"h





- A CWF #2503 CHLOE FABRIC PANEL BED Headboard 54"h, Footboard 17"h
- BCWF #2502 CHLOE WOOD PANEL BED Headboard 54"h, Footboard 17"h
- CWF #2005 COUNTRY BED Headboard 474"h, Footboard 121/2"h



- A CWF #702 CRESCENT PANEL BED Headboard 58"h, Footboard 331/2"h
- B CWF #1225 DAY BED Height 36", Depth 44", Width 831/2 (#1227 Trundle Fits Underneath)
- C CWF #1226 DAY BED WITH BACK Height 44", Depth 43", Width 83½ (#1227 Trundle Fits Underneath)
- CWF #1227 **Trundle** Height 12%"h, Width 76½" (Fits under daybed with a 9" mattress)





- A. CWF #1228 DAY BED WITH WOOD PANEL BACK Height 44", Depth 43", Width 83½ (#1227 Trundle Fits Underneath)
- CWF #3104 DENALI BED Headboard 72"h, Footboard 30"h
- C CWF #3102 **DENALI BED** Headboard 541/4"h, Footboard 281/2"h; Shown with #005 Drawer Unit



- A CWF #3103 DENALI DELUXE BED Headboard 61"h, Footboard 31"h
- B CWF #901 DUCHESS PANEL BED Headboard 56"h, Footboard 16"h
- CWF #900 DUCHESS SLEIGH BED Headboard 60"h, Footboard 20"h; Shown with #002 Drawer Unit, available on any bed









- A CWF #5101 EASY TYMES Headboard 521/4"h, Footboard 221/4"h
- B CWF #1190 ELLINGTON BED Headboard 53"h, Footboard 19"h
- CWF #8001 EMPIRE MISSION ANTIQUE PANEL BED Headboard 53"h, Footboard 28"h



- A CWF #803 EMPIRE MISSION BED Headboard 52½"h, Footboard 37½"h
- IB CWF #803 EMPIRE MISSION HEADBOARD With #004 Drawer Unit; Headboard 52½"h, Footboard 20"h
- CWF #801 EMPIRE MISSION PANEL BED Headboard 56"h, Footboard 36"h





- A CWF#802 EMPIRE MISSION SPINDLE BED Headboard 56"h, Footboard 36"h
- B CWF #6001 FARMHOUSE BED Headboard 54"h, Footboard 20"h
- CWF #6001-R FARMHOUSE HERITAGE BED Headboard 54"h, Footboard 20"h



- A CWF #5101 GLENDALE BED Headboard 56"h, Footboard 20"h
- IB CWF #1170 HATTON PANEL BED Headboard 52"h, Footboard 34"h
- CWF #7003 KENSINGTON FABRIC PANEL BED Headboard 60"h, Footboard 16"h





- A CWF #7002 KENSINGTON PANEL BED Headboard 54"h, Footboard 16"h
- B CWF #1004 KINGSTON FABRIC PANEL BED Headboard 50"h, Footboard 16"h
- CWF #1003 KINGSTON SPINDLE BED Headboard 50"h, Footboard 16"h



- A CWF #1001 KINGSTON WAVE BED Headboard 54"h, Footboard 18"h, Shown with drawer unit
- BCWF#1005 KINGSTON WOOD PANEL BED Headboard 50"h, Footboard 16"h
- CWF #1179 LANE SHAKER BED Headboard 52"h, Footboard 27"h







- 1107 MORNING RIDGE BED Headboard 52"h, Footboard 35"h
- CWF #503 PANEL BED Headboard 59"h, Footboard 20"h









- A CWF #1172 RAKE BED Headboard 54"h, Footboard 40"h
- IB CWF #1110 RIVERVIEW BED with low footboard; Headboard 52"h, Footboard 17"h
- CWF #2005-S SHAKER BED Headboard 47"h, Footboard 121/2"h



- A CWF #402 SHAKER BOOKCASE BED Headboard 51½"h, Footboard 20"h; Optional: Available with 2 sliding doors
- CWF #403 SHAKER PANEL BED Headboard 58"h, Footboard 21"h
- CWF#401 SHAKER PENCIL POSTER BED WITH FINIALS Headboard 39"h, Footboard 25"h, Post Height 72"





- A CWF #1194 SLAT BED Headboard 56"h, Footboard 16"h
- B CWF #900 SLEIGH BED WITH LEATHER Headboard 60"h, Footboard 20"h
- CWF #9001 TIMBERMILL PANEL BED Headboard 64"h, Footboard 20"h



- A CWF #1109 WASHINGTON MASTER BED Headboard 63"h, Footboard 33"h
- B CWF #1176 WILKSHIRE BEVEL PANEL BED Headboard 54"h, Footboard 27"h
- CWF #1177 WILMINGTON BED Headboard 68"h, Footboard 58"h





# THE HARDWARE COLLECTION

At Criswell Furniture, we have a wide variety of hardware to fit any style or taste. Make any of our collections your own by pairing any piece with any of our hardware. As we are constantly updating our hardware, please view current options at

furniturebycriswell.com/hardware or www.amerock.com.



We make it easy to create the furniture that you've been dreaming about.





## FINISHING

# **TOUCHES**

The beauty of our handcrafted furniture lives on through the years, thanks to our quality finishing techniques. Our superior hardwoods are sanded and prepped to ensure perfect results every time. Rich, quality stains bring out the natural beauty of the wood grain, and our special varnishing process ensures your furniture will look beautiful for generations to come.






Special varnish layers seal and protect wood surfaces.



# EXCELLENCE IN EACH DETAIL

From the dovetail drawers to the smooth drawer glides, every detail matters. Our furniture is created with loving care and pride in craftsmanship. There are no shortcuts. No skimping. We build each piece as if it were the most important bed, dresser, chest, or nightstand in the world.

Dovetail drawers assure you of the finest quality craftsmanship.





Our quality stains are applied to each individual component of every piece of furniture to assure complete coverage and perfect results.



Precision drawer glides ensure optimum performance, whichever style of furniture you choose.



Drawer glides allow for easy removal of drawers when necessary.

Every piece of our cabinetry is proudly handcrafted in the United States of America.



We continually plant new saplings to replenish our hardwood supply.

These are shown at three to five years old.

The backs of our cabinets feature quality wood, are screwed in place, and are stained to match the entire piece.











### **Criswell Furniture**

8139 Criswell Road Fredericksburg, Ohio 44627

phone 330.695.2082 fax 330.695.2083 sales@cwfholding.com



AUTHORIZED DEALER

furniturebycriswell.com